

Civil Liability Act 2003

Civil Liability Regulation 2014

Current as at 1 July 2020

© State of Queensland 2021





Queensland

Civil Liability Regulation 2014

	Pa	age
1	Short title	11
2	Commencement	11
3	Definitions	11
4	Prescribed entities providing services to enhance public safety—Act, s 26(1)(a)	11
5	Prescribed entities providing services to enhance public safety—Act, s 27(1)	11
6	Prescribed amount of damages for loss of consortium or loss of servitium—Act, s 58(1)(b)	11
7	Rules for assessing injury scale value—Act, s 61(1)(c)(i)	12
8	General damages calculation provisions—Act, s 62(2), definition gene damages calculation provisions	ral 13
9	Prescribed amount of award for future loss—Act, s 64(2)	13
10	Repeal	14
11	Transitional provision	14
Schedule 1	Prescribed entities providing services to enhance public safety-Act, section 26(1)(a)	_ 15
Schedule 2	Prescribed entities providing services to enhance public safety-Act, section 27(1)	_ 17
Schedule 3	Matters to which court may or must have regard in the application of schedule 4	on 19
Part 1	Objectives of schedule 4 (Ranges of ISVs)	
1	Objectives of sch 4	19
Part 2	How to use schedule 4	
Division 1	Injury	
2	Injury mentioned in sch 4	19
3	Multiple injuries	20
4	Multiple injuries and maximum dominant ISV inadequate	20
5	Adverse psychological reaction	21

6	Mental disorder	21
7	Aggravation of pre-existing condition	21
Division 2	Other matters	
8	Court must have regard to particular provisions of sch 4	22
9	Court may have regard to other matters	22
10	Whole person impairment	22
11	Medical report stating whole person impairment percentage	23
12	Greater weight to assessments based on AMA 5	23
13	Greater weight to assessments of PIRS rating	24
14	ISV must be a whole number	24
Schedule 4	Ranges of ISVs	25
Part 1	Central nervous system and head injuries	
1	Quadriplegia	25
2	Paraplegia	26
3	Hemiplegia or severe paralysis of more than 1 limb	26
4	Monoplegia	27
5	Extreme brain injury	27
6	Serious brain injury	30
7	Moderate brain injury	31
8	Minor brain injury	33
9	Minor head injury, other than an injury mentioned in part 3	35
Part 2	Mental disorders	
10	Extreme mental disorder	37
11	Serious mental disorder	37
12	Moderate mental disorder	37
13	Minor mental disorder	38
Part 3	Facial injuries	
Division 1	Skeletal injuries of the facial area	
14	Extreme facial injury	39
15	Serious facial injury	39
16	Moderate facial injury	41
17	Minor facial injury	42
18	Injury to teeth or gums	43
Division 2	Scarring to the face	
19	Extreme facial scarring	44
20	Serious facial scarring	45

21	Moderate facial scarring	45
22	Minor facial scarring	46
Part 4	Injuries affecting the senses	
Division 1	General comment	
Division 2	Injuries affecting the eyes	
23	Total sight and hearing impairment	47
24	Total sight impairment	47
25	Complete sight impairment in 1 eye with reduced vision in the other 47	eye
26	Complete sight impairment in 1 eye or total loss of 1 eye	48
27	Serious eye injury	48
28	Moderate eye injury	48
29	Minor eye injury	49
Division 3	Injuries affecting the ears	
30	Extreme ear injury	50
31	Serious ear injury	51
32	Moderate ear injury	51
33	Minor ear injury	52
Division 4	Impairment of taste or smell	
34	Total loss of taste or smell, or both	53
35	Partial loss of smell or taste, or both	53
Part 5	Injuries to internal organs	
Division 1	Chest injuries	
36	Extreme chest injury	54
37	Serious chest injury	54
38	Moderate chest injury	56
39	Minor chest injury	57
Division 2	Lung injury other than asthma	
40	Extreme lung injury	60
41	Serious lung injury	61
42	Moderate lung injury	62
43	Minor lung injury	62
Division 3	Asthma	
44	Extreme asthma	63
45	Severe asthma	64
46	Moderate asthma	64

47	Minor asthma	64
Division 4	Injuries to male reproductive system	
48	Impotence and sterility	65
49	Loss of part or all of penis	67
50	Loss of both testicles	67
51	Loss of 1 testicle	67
Division 5	Injuries to female reproductive system	
52	Infertility	68
53	Any other injury to the female reproductive system	69
54	Failed sterilisation leading to unwanted pregnancy	71
Division 6	Injuries to digestive system	
Subdivision 1	Injury caused by trauma	
55	Extreme injury to the digestive system caused by trauma	71
56	Serious injury to the digestive system caused by trauma	73
57	Moderate injury to the digestive system caused by trauma	73
58	Minor injury to the digestive system caused by trauma	74
Subdivision 2	Injury not caused by trauma	
		74
59	Extreme injury to the digestive system not caused by trauma	75
60	Serious injury to the digestive system not caused by trauma	76
61	Moderate injury to the digestive system not caused by trauma .	77
62	Minor injury to the digestive system not caused by trauma	78
Division 7	Kidney or ureter injuries	
63	Extreme injury to kidneys or ureters	80
64	Serious injury to kidneys or ureters	81
65	Moderate injury to kidneys or ureters	81
66	Minor injury to kidneys or ureters	82
Division 8	Liver, gall bladder or biliary tract injuries	
67	Extreme injury to liver, gall bladder or biliary tract	83
68	Serious injury to liver, gall bladder or biliary tract	83
69	Moderate injury to liver, gall bladder or biliary tract	83
70	Minor injury to liver, gall bladder or biliary duct	85
Division 9	Bowel injuries	
71	Extreme bowel injury	86
72	Serious bowel injury	86
73	Moderate bowel injury	86

74	Minor bowel injury	87
Division 10	Bladder, prostate or urethra injuries	
75	Extreme bladder, prostate or urethra injury	88
76	Serious bladder, prostate or urethra injury	88
77	Moderate bladder, prostate or urethra injury	88
78	Minor bladder, prostate or urethra injury	89
Division 11	Spleen and pancreas injuries	
79	Injuries to the pancreas	90
80	Loss of spleen (complicated)	91
81	Injury to the spleen or uncomplicated loss of spleen	91
Division 12	Hernia injuries	
82	Severe hernia	92
83	Moderate hernia	92
84	Minor hernia	93
Part 6	Orthopaedic injuries	
Division 1	Cervical spine injuries	
85	Extreme cervical spine injury	94
86	Serious cervical spine injury	95
87	Moderate cervical spine injury—fracture, disc prolapse or nerve rocompression or damage	ot 97
88	Moderate cervical spine injury—soft tissue injury	98
89	Minor cervical spine injury	98
Division 2	Thoracic spine or lumbar spine injuries	
		100
90	Extreme thoracic or lumbar spine injury	101
91	Serious thoracic or lumbar spine injury	102
92	Moderate thoracic or lumbar spine injury—fracture, disc prolapse of nerve root compression or damage	or 103
93	Moderate thoracic or lumbar spine injury—soft tissue injury	104
94	Minor thoracic or lumbar spine injury	105
Division 3	Shoulder injuries	
95	Extreme shoulder injury	106
96	Serious shoulder injury	107
97	Moderate shoulder injury	108
98	Minor shoulder injury	109
Division 4	Amputation of upper limbs	

123	to 7	ons 3 133
	7 Moderate upper limb injury, other than an injury mentioned in division	132
122	to 7 Serious upper limb injury, other than an injury mentioned in divisions	131 s 3 to
121	Extreme upper limb injury, other than an injury mentioned in division	ons 3
Division 8	Upper limb injuries, other than injuries mentioned in divisions	3 to 7
120	Minor hand injury	130
119	Moderate hand injury	130
118	Serious hand injury	129
117	Extreme hand injury	128
116	Any other injury to 1 or more of the fingers or the thumb	125
115	Amputation of thumb and all fingers	125
114	Amputation of individual fingers	124
113	Amputation of index, middle and ring fingers, or any 2 of them .	122
112	Amputation of the thumb or part of the thumb	121
111	Total or effective loss of 1 hand	120
110	Serious injury to both hands	120
109	Total or effective loss of both hands	119
Division 7	Hand injuries	
108	Minor wrist injury	118
107	Moderate wrist injury	118
106	Serious wrist injury	117
105	Extreme wrist injury	116
Division 6	Wrist injuries	
104	Minor elbow injury	116
103	Moderate elbow injury	115
102	Serious elbow injury	114
101	Extreme elbow injury	113
		113
Division 5	Elbow injuries	
100	Loss of 1 upper limb	111
	Loss of both upper limbs, or loss of 1 arm and extreme injury to the arm	110

		itorito
125	Extreme pelvis or hip injury	136
126	Serious pelvis or hip injury	136
127	Moderate pelvis or hip injury	137
128	Minor pelvis or hip injury	138
Division 10	Amputation of lower limbs	
Subdivision 1	Amputation of both lower limbs	
129	Loss of both lower limbs above or through the knee	139
130	Below the knee amputation of both lower limbs	140
Subdivision 2	Amputation of 1 lower limb	
		140
131	Above or through the knee amputation of 1 lower limb	141
132	Below the knee amputation of 1 lower limb	141
Division 11	Lower limb injuries, other than injuries mentioned in division 9 10 or divisions 12 to 15	9 or
133	Extreme lower limb injury, other than an injury mentioned in division 10 or divisions 12 to 15	9 or 142
134	Serious lower limb injury, other than an injury mentioned in division 10 or divisions 12 to 15	9 or 142
135	Moderate lower limb injury, other than an injury mentioned in division 10 or divisions 12 to 15	on 9 143
136	Minor lower limb injury, other than an injury mentioned in division 9 or divisions 12 to 15	or 10 145
Division 12	Knee injuries	
137	Extreme knee injury	146
138	Serious knee injury	147
139	Moderate knee injury	148
140	Minor knee injury	148
Division 13	Ankle injuries	
141	Extreme ankle injury	149
142	Serious ankle injury	150
143	Moderate ankle injury	151
144	Minor ankle injury	151
Division 14	Foot injuries	
Subdivision 1	Amputations	
145	Amputation of both feet	152
146	Amputation of 1 foot	153
Subdivision 2	Other foot injuries	

147	Extreme foot injury that is not an amputation	154
148	Serious foot injury	154
149	Moderate foot injury	155
150	Minor foot injury	155
Division 15	Toe injuries	
151	Extreme toe injury	156
152	Serious toe injury	157
153	Moderate toe injury	158
154	Minor toe injury	158
Division 16	Limb disorders	
Part 7	Scarring to parts of the body other than the face	
155	Scarring to a part of the body other than the face	162
Part 8	Burn injuries	
Part 9	Injuries affecting hair	
156	Extreme injury affecting head hair	165
157	Serious injury affecting head hair	165
158	Moderate injury affecting head hair or loss of body hair	166
Part 10	Dermatitis	
159	Extreme dermatitis	166
160	Serious dermatitis	167
161	Moderate dermatitis	167
162	Minor dermatitis	167
Schedule 5	Matters relevant to PIRS assessment by medical expert	168
Part 1	Explanation of the PIRS	
1	PIRS rates permanent impairment caused by mental disorder	168
2	Areas of functional impairment	168
Part 2	Assessment of PIRS rating	
3	Medical expert must comply with requirements	168
4	How to assess a PIRS rating	169
5	Assessment if pre-existing mental disorder	170
6	How to work out a median class score	171
7	Conversion table	171
8	Example worksheet	172
Part 3	Particular cases	
9	Refusal of treatment	173
10	Cognitive impairment	174

11	Pre-existing mental disorder	174
Part 4	Report of PIRS rating	
12	Court to be given PIRS report	174
Schedule 6	Psychiatric impairment rating scale	176
Schedule 7	General damages calculation provisions	187
Schedule 8	Dictionary	198

Civil Liability Regulation 2014

1 Short title

This regulation may be cited as the *Civil Liability Regulation* 2014.

2 Commencement

This regulation commences on 1 July 2014.

3 Definitions

Schedule 8 defines particular words used in this regulation.

4 Prescribed entities providing services to enhance public safety—Act, s 26(1)(a)

For section 26(1)(a) of the Act, each entity mentioned in schedule 1 is prescribed.

5 Prescribed entities providing services to enhance public safety—Act, s 27(1)

For section 27(1) of the Act, each entity mentioned in schedule 2 is prescribed.

Prescribed amount of damages for loss of consortium or loss of servitium—Act, s 58(1)(b)

For an injury arising during a period stated in an item of the following table, the amount stated in the item is prescribed.

Item	Period (dates inclusive)	Amount
1	2 December 2002 to 30 June 2010	\$30,000
2	1 July 2010 to 30 June 2011	\$35,340
3	1 July 2011 to 30 June 2012	\$36,400

Item	Period (dates inclusive)	Amount
4	1 July 2012 to 30 June 2013	\$38,390
5	1 July 2013 to 30 June 2014	\$40,460
6	1 July 2014 to 30 June 2015	\$41,990
7	1 July 2015 to 30 June 2017	\$43,020
8	1 July 2017 to 30 June 2018	\$44,070
9	1 July 2018 to 30 June 2019	\$45,430
10	1 July 2019 to 30 June 2020	\$46,800
11	1 July 2020 and after	\$47,850

7 Rules for assessing injury scale value—Act, s 61(1)(c)(i)

- (1) This section and schedules 3 to 6 provide the rules under which a court must assess the injury scale value for an injury.
- (2) Schedule 4 provides the ranges of injury scale values for particular injuries that the court is to consider in assessing the injury scale value for those injuries.
- (3) In assessing an injury scale value for an injury not mentioned in schedule 4, a court may have regard to the ranges prescribed in schedule 4 for other injuries.
- (4) Schedule 3 provides matters to which a court may or must have regard in applying schedule 4.
- (5) Schedule 6 provides the PIRS that may be used with schedule 4.
- (6) Schedule 5 provides—
 - (a) matters relevant to the application of schedule 6; and
 - (b) requirements with which a medical expert must comply in assessing a PIRS rating for a mental disorder of an injured person.

8 General damages calculation provisions—Act, s 62(2), definition *general damages calculation provisions*

- (1) For each period stated in a table in schedule 7, this section and that table are the general damages calculation provisions for the period.
- (2) For an injury within the injury scale value stated in an item of a table, the general damages are the sum of—
 - (a) the base amount for the item (if any); and
 - (b) the variable amount for the item.
- (3) In this section—

variable amount means the amount worked out in the way stated in the column of a table with the heading 'variable amount'.

9 Prescribed amount of award for future loss—Act, s 64(2)

For an injury arising during a period stated in an item of the following table, the amount stated in the item is prescribed.

Item	Period (dates inclusive)	Amount
1	2 December 2002 to 30 June 2010	\$100,000
2	1 July 2010 to 30 June 2011	\$117,800
3	1 July 2011 to 30 June 2012	\$121,350
4	1 July 2012 to 30 June 2013	\$128,000
5	1 July 2013 to 30 June 2014	\$134,910
6	1 July 2014 to 30 June 2015	\$140,020
7	1 July 2015 to 30 June 2017	\$143,450
8	1 July 2017 to 30 June 2018	\$146,960
9	1 July 2018 to 30 June 2019	\$151,490
10	1 July 2019 to 30 June 2020	\$156,060
11	1 July 2020 and after	\$159,560

10 Repeal

The Civil Liability Regulation 2003, SL No. 229 is repealed.

11 Transitional provision

- (1) Subject to sections 6, 8 and 9, the repealed regulation continues, despite its repeal, to apply to injuries arising before the commencement.
- (2) In this section—

commencement means the commencement of this section.

repealed regulation means the *Civil Liability Regulation* 2003 as in force immediately before the commencement.

Schedule 1 Prescribed entities providing services to enhance public safety—Act, section 26(1)(a)

section 4

Australian Helicopters Pty Ltd ABN 50 011 075 460 when providing aeromedical, air rescue and other emergency helicopter services under an agreement with the State

Brisbane City Council

Capricorn Helicopter Rescue Service Limited ABN 35 071 728 295

CareFlight Medical Services Limited ABN 83 101 511 719

CareFlight (Qld) Limited ABN 45 010 316 462

Central Queensland Helicopter Rescue Service Ltd ABN 73 415 515 751

The department administering the *Disaster Management Act* 2003

A local government or joint local government under the *Local Government Act 2009*

North Queensland Helicopter Rescue Service ABN 81 268 344 031

Queensland Ambulance Service established under the *Ambulance Service Act 1991*

Queensland Fire and Emergency Service established under the Fire and Emergency Services Act 1990

The Queensland flotillas of The Australian Volunteer Coast Guard Association Inc. ABN 99 392 980 313

Royal Flying Doctor Service Queensland Section ABN 80 009 663 478

Royal Life Saving Society Queensland Incorporated and affiliated bodies providing services at or near the following places—

- (a) Bulcock Beach, Caloundra;
- (b) Tallebudgera Creek, Gold Coast;
- (c) public swimming pools

A rural fire brigade registered under the *Fire and Emergency* Services Act 1990

The State Emergency Service under the *Fire and Emergency Services Act 1990*

St John Ambulance Australia—Queensland

Sunshine Coast Helicopter Rescue Service Ltd ABN 34 010 104 560

Surf Life Saving Queensland ABN 27 360 485 381 and affiliated bodies

Volunteer Marine Rescue Association Queensland Inc. and affiliated bodies

Schedule 2 Prescribed entities providing services to enhance public safety—Act, section 27(1)

section 5

Australian Helicopters Pty Ltd ABN 50 011 075 460 when providing aeromedical, air rescue and other emergency helicopter services under an agreement with the State

Brisbane City Council

Capricorn Helicopter Rescue Service Limited ABN 35 071 728 295

CareFlight Medical Services Limited ABN 83 101 511 719

CareFlight (Qld) Limited ABN 45 010 316 462

Central Queensland Helicopter Rescue Service Ltd ABN 73 415 515 751

The department administering the *Disaster Management Act* 2003

A local government or joint local government under the *Local Government Act 2009*

North Queensland Helicopter Rescue Service ABN 81 268 344 031

Queensland Ambulance Service established under the *Ambulance Service Act 1991*

Queensland Fire and Emergency Service established under the Fire and Emergency Services Act 1990

The Queensland flotillas of The Australian Volunteer Coast Guard Association Inc. ABN 99 392 980 313

Royal Flying Doctor Service Queensland Section ABN 80 009 663 478

Royal Life Saving Society Queensland Incorporated and affiliated bodies providing services at or near the following places—

- (a) Bulcock Beach, Caloundra;
- (b) Tallebudgera Creek, Gold Coast;
- (c) public swimming pools

A rural fire brigade registered under the *Fire and Emergency* Services Act 1990

The State Emergency Service under the *Fire and Emergency Services Act 1990*

St John Ambulance Australia—Queensland

Sunshine Coast Helicopter Rescue Service Ltd ABN 34 010 104 560

Surf Life Saving Queensland ABN 27 360 485 381 and affiliated bodies

Volunteer Marine Rescue Association Queensland Inc. and affiliated bodies

Schedule 3 Matters to which court may or must have regard in the application of schedule 4

section 7(1)

Part 1 Objectives of schedule 4 (Ranges of ISVs)

1 Objectives of sch 4

The objectives of schedule 4 include promoting—

- (a) consistency between assessments of general damages awarded by courts for similar injuries; and
- (b) similar assessments of general damages awarded by courts for different types of injury that have a similar level of adverse impact on an injured person.

Note-

For the assessment of an ISV by a court if general damages are to be awarded, see section 61 of the Act.

Part 2 How to use schedule 4

Division 1 Injury

2 Injury mentioned in sch 4

- (1) In assessing the ISV for an injury mentioned in the injury column of schedule 4, a court must consider the range of ISVs stated in schedule 4 for the injury.
- (2) The range of ISVs for the injury reflects the level of adverse impact of the injury on the injured person.

3 Multiple injuries

- (1) Subject to section 4, in assessing the ISV for multiple injuries, a court must consider the range of ISVs for the dominant injury of the multiple injuries.
- (2) To reflect the level of adverse impact of multiple injuries on an injured person, the court may assess the ISV for the multiple injuries as being higher in the range of ISVs for the dominant injury of the multiple injuries than the ISV the court would assess for the dominant injury only.

4 Multiple injuries and maximum dominant ISV inadequate

- (1) This section applies if a court considers the level of adverse impact of multiple injuries on an injured person is so severe that the maximum dominant ISV is inadequate to reflect the level of impact.
- (2) To reflect the level of impact, the court may make an assessment of the ISV for the multiple injuries that is higher than the maximum dominant ISV.
- (3) However, the ISV for the multiple injuries—
 - (a) must not be more than 100; and

Note-

Under section 61(1)(a) of the Act, an ISV is assessed on a scale running from 0 to 100.

- (b) should rarely be more than 25% higher than the maximum dominant ISV.
- (4) If the increase is more than 25% of the maximum dominant ISV, the court must give detailed written reasons for the increase.
- (5) In this section—

maximum dominant ISV, in relation to multiple injuries, means the maximum ISV in the range for the dominant injury of the multiple injuries.

5 Adverse psychological reaction

- (1) This section applies if a court is assessing an ISV where an injured person has an adverse psychological reaction to a physical injury.
- (2) The court must treat the adverse psychological reaction merely as a feature of the injury.

6 Mental disorder

- (1) This section applies if—
 - (a) a court is assessing an ISV; and
 - (b) a PIRS rating for a mental disorder of an injured person is relevant under schedule 4.
- (2) The PIRS rating for the mental disorder of the injured person is the PIRS rating accepted by the court.
- (3) A PIRS rating is capable of being accepted by the court only if it is—
 - (a) assessed by a medical expert as required under schedules 5 and 6; and
 - (b) provided to the court in a PIRS report as required under schedule 5, section 12.

7 Aggravation of pre-existing condition

- (1) This section applies if an injured person has a pre-existing condition that is aggravated by an injury for which a court is assessing an ISV.
- (2) In considering the impact of the aggravation of the pre-existing condition, the court may have regard only to the extent to which the pre-existing condition has been made worse by the injury.

Division 2 Other matters

8 Court must have regard to particular provisions of sch 4

(1) In addition to providing ranges of ISVs for particular injuries, schedule 4 sets out provisions relevant to using schedule 4 to assess an ISV for particular injuries.

Examples of relevant provisions—

- examples of the injury
- examples of factors affecting ISV assessment
- comments about appropriate level of ISV
- (2) In assessing an ISV, a court must have regard to those provisions to the extent they are relevant in a particular case.
- (3) The fact that schedule 4 provides examples of factors affecting an ISV assessment is not intended to discourage a court from having regard to other factors it considers are relevant in a particular case.

9 Court may have regard to other matters

In assessing an ISV, a court may have regard to other matters to the extent they are relevant in a particular case.

Examples of other matters—

- the injured person's age, degree of insight, life expectancy, pain, suffering and loss of amenities of life
- the effects of a pre-existing condition of the injured person
- difficulties in life likely to have emerged for the injured person whether or not the injury happened
- in assessing an ISV for multiple injuries, the range for, and other provisions of schedule 4 in relation to, an injury other than the dominant injury of the multiple injuries

10 Whole person impairment

The extent of whole person impairment is an important consideration, but not the only consideration affecting the assessment of an ISV.

11 Medical report stating whole person impairment percentage

If a medical report states a whole person impairment percentage, it must state how the percentage is calculated, including—

- (a) the clinical findings; and
- (b) how the impairment is calculated; and
- (c) if the percentage is based on criteria provided under AMA 5—
 - (i) the provisions of AMA 5 setting out the criteria; and
 - (ii) if a range of percentages is available under AMA 5 for an injury of the type being assessed—the reason for assessing the injury at the selected point in the range.

Notes—

- 1 It is not a function of a doctor to identify—
 - (a) the item in schedule 4 to which an injury belongs; or
 - (b) the appropriate ISV for an injury.
- A medical report tendered in evidence in a proceeding for a claim for personal injury damages must comply with the *Uniform Civil Procedure Rules 1999*, chapter 11, part 5.

12 Greater weight to assessments based on AMA 5

- (1) This section does not apply to a medical assessment of scarring or of a mental disorder.
- (2) In assessing an ISV, a court must give greater weight to a medical assessment of a whole person impairment percentage based on the criteria for the assessment of whole person impairment provided under AMA 5 than to a medical assessment of a whole person impairment percentage not based on the criteria.

13 Greater weight to assessments of PIRS rating

In assessing an ISV, a court must give greater weight to a PIRS report provided as required under schedule 5 than to another medical assessment of the permanent impairment caused by a mental disorder.

14 ISV must be a whole number

An ISV assessed by a court must be a whole number.

Note—

Under section 61(1)(a) of the Act, an ISV is assessed on a scale running from 0 to 100.

Schedule 4 Ranges of ISVs

section 7(1)

Item	Injury	Other provisions	Range of
no.		_	ISVs

Part 1 Central nervous system and head injuries

1 Quadriplegia

Examples of factors affecting ISV assessment	75 to 100
• presence and extent of pain	
extent of any residual movement	
degree of insight	
adverse psychological reaction	
level of function and pre-existing function	
degree of independence	
ability to participate in daily activities, including employment	
 presence and extent of secondary medical complications 	
Comment about appropriate level of ISV	

Schedule 4

An ISV at or near the top of the range will be appropriate only if the injured person has assisted ventilation, full insight, extreme physical limitation and gross impairment of ability to communicate.

2 Paraplegia

Examples of factors affecting ISV 60 to 80 assessment presence and extent of pain extent of any residual movement adverse psychological reaction level of function and pre-existing function degree of independence ability to participate in daily activities, including employment loss of reproductive or sexual function bowel or bladder incontinence presence and extent of secondary medical complications

3 Hemiplegia or severe paralysis of more than 1 limb

		Comment for item 3	
--	--	--------------------	--

	Incomplete paralysis causing whole person impairment of less than 40% must be assessed under part 6 if it is the only injury or the dominant injury of multiple injuries.	
	Examples of factors affecting ISV assessment for item 3	
	The same examples apply as for item 2.	
3.1	Complete or nearly complete paralysis	60 to 80
3.2	Other paralysis, causing whole person impairment of at least 40%	45 to 60

4 Monoplegia

Comment	
See items 5, 6 and 7 and part 6.	

5 Extreme brain injury

	Comment The injury will involve major trauma to the brain with severe permanent impairment.	
5.1	Substantial insight remaining Comment about appropriate level of ISV for item 5.1	71 to 100
	An ISV at or near the top of the range will be appropriate only if the injured person needs full-time nursing care and has the following—	

	 substantial insight despite gross disturbance of brain function significant physical limitation and destruction of pre-existing lifestyle epileptic seizures double incontinence little or no language function little or no meaningful response to environment. An injured person with an injury for which an ISV at or near the top of the range is appropriate may have some ability to follow basic commands, recovery of eye opening, return of postural 	
	reflex movement and return to pre-existing sleep patterns.	
	Examples of factors affecting ISV assessment for item 5.1	
	degree of insight	
	degree of hisightlife expectancy	
	extent of bodily impairment	
5.2	Substantially reduced insight	
3.4	Comment for items 5.2.1 and 5.2.2	
	 The injured person will have major trauma to the brain with severe permanent impairment. 	

	The injured person's insight of his or her condition may change.	
	• Insight may be impaired in the degree, or continuity of, appreciation of the injured person's condition.	
	Examples of factors affecting ISV assessment for items 5.2.1 and 5.2.2	
	The same examples apply as for an item 5.1 injury, but reducing levels of insight progressively reduce the level of suffering and the appropriate level of ISV.	
5.2.1	The injured person will have partial or complete insight (as evidenced by appropriate responses to physical or emotional stimuli) for not more than half of the person's waking hours.	36 to 70
5.2.2	The injured person will have infrequent periods of partial insight and will show unreliable, rare or limited responses to physical or emotional stimuli.	16 to 35
5.3	Grossly reduced insight	10 to 15
	Comment for item 5.3	
	The injured person will be in a persistent vegetative state and have little or no insight.	
	Comment about appropriate level of ISV for item 5.3	

Schedule 4

If some minor awareness of loss
remains, an ISV at or near the top of
the range may be appropriate.

6 Serious brain injury

Co	mment	56 to 70
	e injured person will be very lously disabled.	
Exa	ample of the injury	
seri	ous brain damage causing—	
(a)	physical impairment, for example, limb paralysis; or	
(b)	cognitive impairment with marked impairment of intellect and personality	
	amples of factors affecting ISV essment	
•	degree of insight	
•	life expectancy	
•	extent of physical limitations	
•	extent of cognitive limitations	
•	extent of sensory limitation, for example, limitation of hearing or sense of taste or smell	
•	level of function and pre-existing function	
•	degree of independence	
•	ability to communicate	

behavioural or psychological changes
epilepsy or a high risk of epilepsy
presence of and extent of secondary medical complications
Comment about appropriate level of ISV
An ISV at or near the top of the range will be appropriate only if the

7 Moderate brain injury

Comment	21 to 55
The injured person will be seriously disabled, but the degree of the injured person's dependence on others, although still present, is lower than for an item 6 injury.	
Examples of factors affecting ISV assessment	
• degree of insight	
• life expectancy	
• extent of physical limitations	
• extent of cognitive limitations	
• extent of sensory limitation, for example, limitation of hearing or sense of taste or smell	

 level of function and pre-existing function 	
• degree of independence	
ability to communicate	
 behavioural or psychological changes 	
 epilepsy or a high risk of epilepsy 	
 presence of, and extent of, secondary medical complications 	
Comment about appropriate level of ISV	
• An ISV of 21 to 25 will be appropriate if there is reduced concentration and memory, or reduced mood control, and either or both—	
 reduced capacity for employment 	
• a noticeable interference with lifestyle and leisure.	
• An ISV of 26 to 40 will be appropriate if there is an increased risk of epilepsy and either or both—	
a moderate cognitive impairment	
• loss of, or greatly reduced capacity for, employment.	

- An ISV of 41 to 55 will be appropriate if there is no capacity for employment, and 1 or more of the following—
 - moderate to severe cognitive impairment
 - marked personality change
 - dramatic effect on speech, sight or other senses
 - epilepsy or a high risk of epilepsy.

8 Minor brain injury

Comment	6 to 20
The injured person will make a good recovery and be able to take part in normal social life and to return to work. There may be minor problems persisting that prevent a restoration of normal function.	
Examples of factors affecting ISV assessment	
• severity of any physical injury causing the brain damage, having regard to—	
(a) any medical assessment made immediately after the injury was caused, for example, CT or MRI scans, an ambulance officer's assessment or hospital emergency unit assessment; and	

(b) any post-traumatic amnesia.
• extent of any ongoing, and possibly permanent, disability
extent of any personality change
• depression
degree of insight
life expectancy
• extent of physical limitations
• extent of cognitive limitations
extent of sensory limitation, for example, limitation of hearing or sense of taste or smell
level of function and pre-existing function
degree of independence
ability to communicate
behavioural or psychological changes
epilepsy or a high risk of epilepsy
presence of, and extent of, secondary medical complications
Comment about appropriate level of ISV
An ISV at or near the top of the range will be appropriate if the injured person has—

an increased risk of e	pilepsy;
ongoing reduced con and memory, or redu control, that does not significantly interfere person's ability to tal normal social life or work.	e with the se part in

9 Minor head injury, other than an injury mentioned in part 3

Comment	0 to 5
Brain damage, if any, is minimal.	
Examples of the injury	
uncomplicated skull fracture	
concussion with transitory loss of consciousness and no residual effects	
Examples of factors affecting ISV assessment	
• severity of any physical injury causing brain damage	
• length of time to recover from any symptoms	
• extent of ongoing symptoms	
• presence of, or absence of, headaches	
Comment about appropriate level of ISV	

•	An ISV at or near the bottom of the range will be appropriate for an injury from which the injured person fully recovers within a few weeks.	
	An ISV at or near the top of the range will be appropriate if there is an uncomplicated skull fracture and there are associated concussive symptoms of dizziness, headache and memory loss persisting for less than 6 months.	

Part 2 Mental disorders

General comment for items 10 to 13	
This part includes references to ratings on the psychiatric impairment rating scale set out in schedule 6 (<i>PIRS ratings</i>). A PIRS rating is capable of being accepted by a court only if it is assessed by a medical expert as required under schedules 5 and 6 and provided to the court in a PIRS report.	
Examples of factors affecting ISV assessment for items 10 to 13	
PIRS rating	
• degree of insight	
• age and life expectancy	

•	pain and suffering loss of amenities of life likelihood difficulties would have emerged in any event	
•	if there is extreme psychological trauma, for example, intense helplessness or horror, the immediate adverse psychological reaction	

10 Extreme mental disorder

Exa	nple of the injury	41 to 65
	ntal disorder with a PIRS rating een 31% and 100%	
Com of IS	iment about appropriate level	
ISV rang	oite a very high PIRS rating, an at or near the bottom of the e may be appropriate if the ed person has reduced insight.	

11 Serious mental disorder

Example of the injury	11 to 40
a mental disorder with a PIRS rating between 11% and 30%	

12 Moderate mental disorder

nment	Comment
nment	Comment

Schedule 4

There is g	enerally only mode nt.	erate
Example	of the injury	
a mental d	isorder with a PIRS % and 10%	S rating

13 Minor mental disorder

Comment	0 to 1
For many persons who have suffered the injury there will be little or no impact on their lives.	
Example of the injury	
a mental disorder with a PIRS rating between 0% and 3%	

Part 3 Facial injuries

Division 1 Skeletal injuries of the facial area

Examples of factors affecting ISV assessment for items 14 to 22 • extent of skeletal or functional damage • degree of cosmetic damage or disfigurement • adverse psychological reaction • availability of cosmetic repair

14 Extreme facial injury

Comment	26 to 45
The injury will involve severe traumatic injury to the face requiring substantial reconstructive surgery.	
Examples of the injury	
a Le Fort I fracture or Le Fort II fracture if the degree of incapacity and disfigurement after reconstructive surgery will be very severe	
 a Le Fort III fracture causing incapacity in daily activities 	
Note—	
Le Fort I fracture, Le Fort II fracture and Le Fort III fracture are defined in schedule 8 (Dictionary).	
Additional example of factor affecting ISV assessment	
the extent of any neurological impairment or effect on the airway	

15 Serious facial injury

Comment	14 to 25
The injury will involve serious traumatic injury to the face requiring reconstructive surgery that is not substantial.	
Examples of the injury	

a Le Fort I fracture or Le Fort II fracture if the degree of incapacity and disfigurement after reconstructive surgery will not be very severe	
a Le Fort III fracture if no serious deformity will remain after reconstructive surgery	
a serious or multiple fracture of the nasal complex either or both—	
(a) requiring more than 1 operation; and	
(b) causing 1 or more of the following—	
permanent damage to the airway	
 permanent damage to nerves or tear ducts 	
facial deformity	
a serious cheekbone fracture that will require surgery and cause serious disfigurement and permanent effects despite reconstructive surgery, for example, hyperaesthesia or paraesthesia	
a very serious multiple jaw fracture that will—	
(a) require prolonged treatment; and	
	fracture if the degree of incapacity and disfigurement after reconstructive surgery will not be very severe • a Le Fort III fracture if no serious deformity will remain after reconstructive surgery • a serious or multiple fracture of the nasal complex either or both— (a) requiring more than 1 operation; and (b) causing 1 or more of the following— • permanent damage to the airway • permanent damage to nerves or tear ducts • facial deformity • a serious cheekbone fracture that will require surgery and cause serious disfigurement and permanent effects despite reconstructive surgery, for example, hyperaesthesia or paraesthesia • a very serious multiple jaw fracture that will— (a) require prolonged

(b) despite reconstructive surgery, cause permanent	
effects, for example, severe pain, restriction in eating, paraesthesia or a risk of arthritis in the joints	
• a severed trunk of the facial nerve (7th cranial nerve), causing total paralysis of facial muscles on 1 side of the face	
Additional examples of factors affecting ISV assessment	
 any neurological impairment or effect on the airway 	
• permanent cosmetic deformity	
Comment about appropriate level of ISV	
• An ISV at or near the bottom of the range will be appropriate if the injury causes permanent cosmetic deformity, asymmetry of 1 side of the face and limited adverse psychological reaction.	
• An ISV at or near the top of the range will be appropriate if the injury causes serious bilateral deformity and significant adverse psychological reaction.	

16 Moderate facial injury

Examples of the injury	6 to 13
------------------------	---------

1		
	re su pe	simple cheekbone fracture, equiring minor reconstructive argery, from which the injured erson will fully recover with ttle or no cosmetic damage
	• a	fracture of the jaw causing—
	(a	permanent effects, for example, difficulty in opening the mouth or in eating; or
	(b	hyperaesthesia or paraesthesia in the area of the fracture
	in	displaced fracture of the nasal omplex from which the jured person will almost fully ecover after surgery
	ne pa	evered branches of the facial erve (7th cranial nerve) with aralysis of some of the facial auscles
	fa	severed sensory nerve of the ace with minor permanent araesthesia

17 Minor facial injury

Examples of the injury	0 to 5
a simple cheekbone fracture, for which surgery is not required and from which the injured person will recover fully	

- a simple jaw fracture, requiring immobilisation and from which the injured person will fully recover
- a stable fracture of the joint process of the jaw
- a displaced fracture of the nasal complex requiring only manipulation
- a simple undisplaced fracture of the nasal complex, from which the injured person will fully recover
- a severed sensory nerve of the face, with good repair causing minimal or no paraesthesia

18 Injury to teeth or gums

Comment

There will generally have been a course of treatment as a result of the injury.

Additional examples of factors affecting ISV assessment

- extent and degree of discomfort during treatment
- difficulty with eating

Comment about appropriate level of ISV

If protracted dentistry causes the injury, the ISV may be higher than the ISV for the same injury caused by something else.

Schedule 4

18.1	Loss of or serious damage to more than 3 teeth, serious gum injury or serious gum infection	6 to 10
18.2	Loss of or serious damage to 2 or 3 teeth, moderate gum injury or moderate gum infection	3 to 5
18.3	Loss of or serious damage to 1 tooth, minor gum injury or minor gum infection	0 to 2

Division 2 Scarring to the face

General comment for items 19 to 22	
This division will usually apply to an injury involving skeletal damage only if the skeletal damage is minor.	

19 Extreme facial scarring

Examples of the injury	21 to 45
 widespread area scarring, for example, over the side of the face or another whole area 	
• severe contour deformity	
 significant deformity of the mouth or eyelids with muscle paralysis or tic 	
Comment about appropriate level of ISV	

•	An ISV in the upper half of the range may be appropriate if the injured person is relatively young, the cosmetic damage is very disfiguring and the adverse psychological reaction is severe.	
•	An ISV at or near the top of the range will be appropriate if the injury is caused by burns that resulted in loss of the entire nose, eyelids or ears.	

20 Serious facial scarring

F	Examples of the injury	11 to 20
•	substantial disfigurement and significant adverse psychological reaction	
•	severe linear scarring	
•	discoloured hypertrophic (keloid) scarring	
•	atrophic scarring	
•	serious contour defects	

21 Moderate facial scarring

Comment	6 to 10
Any adverse psychological reaction is small, or having been considerable at the outset, has greatly diminished.	
Examples of the injury	

Schedule 4

 scarring, the worst effects of which will be reduced by plastic surgery that will leave minor cosmetic damage 	
 scars crossing lines of election with discoloured, indurated, hypertrophic or atrophic scarring, of moderate severity 	

22 Minor facial scarring

Examples of the injury	0 to 5
• a single scar able to be camouflaged	
• more than 1 very small scar if the overall effect of the scars is to mar, but not to markedly affect, appearance and adverse psychological reaction is minor	
• almost invisible linear scarring, in lines of election, with normal texture and elevation	

Part 4 Injuries affecting the senses

Division 1 General comment

General comment for items 23 to 33	
Injuries mentioned in this part are commonly symptoms of brain or nervous system injury.	

Division 2 Injuries affecting the eyes

23 Total sight and hearing impairment

Comment	90 to 100
The injury ranks with the most devastating injuries.	
Examples of factors affecting ISV assessment	
• degree of insight	
• age and life expectancy	

24 Total sight impairment

Examples of factors affecting assessment	ISV 50 to 80
• degree of insight	
age and life expectancy	

25 Complete sight impairment in 1 eye with reduced vision in the other eye

Comment about appropriate level of ISV	25 to 50
An ISV at or near the top of the range will be appropriate if there is serious risk of further significant deterioration in the remaining eye.	

26 Complete sight impairment in 1 eye or total loss of 1 eye

Examples of factors affecting ISV assessment	26 to 30
the extent to which the injured person's activities are adversel affected by the impairment or loss	
associated scarring or cosmetic damage	С
Comment about appropriate leve of ISV	l
An ISV at or near the top of the range will be appropriate if there is minor risk of sympathetic ophthalmia.	a

27 Serious eye injury

Examples of the injury	11 to 25
a serious but incomplete loss of vision in 1 eye without significant risk of loss or reduction of vision in the other eye	
an injury causing double vision that is not minor and intermittent	

28 Moderate eye injury

29 Minor eye injury

Examples of the injury	0 to 5
 a minor injury, for example, from being struck in the eye, exposed to smoke or other fumes or being splashed by liquids— 	
(a) causing initial pain and temporary interference with vision; and	
(b) from which the injured person will fully recover within a relatively short time	

Division 3 Injuries affecting the ears

Comment for items 30 to 33 The injuries commonly, but not always, involve hearing loss. If the injury is to a single ear, the binaural loss must be assessed. Examples of factors affecting ISV assessment for item 30 to 33 injuries

Schedule 4

•	whether the injury has an immediate effect, allowing the injured person no opportunity to adapt, or whether it occurred over a period of time, for example, from exposure to noise	
•	whether the injury was suffered at an early age so that it has affected or will affect speech	
•	whether the injury will affect balance	
•	the extent to which former activities will be affected	
•	presence of tinnitus	

30 Extreme ear injury

Definition of injury	36 to 55
The injury involves a binaural hearing loss of at least 80%.	
Additional examples of factors affecting ISV assessment	
associated problems, for example, severe tinnitus, moderate vertigo, a moderate vestibular disturbance or headaches	
availability of hearing aids or other devices that may reduce the hearing loss	
Comment about appropriate level of ISV	

An ISV at or near the top of the
range will be appropriate if the
injury happened at an early age so as
to prevent or to seriously affect the
development of normal speech.

31 Serious ear injury

Definition of injury	26 to 35
The injury involves—	
(a) a binaural hearing loss of at least 50% but less than 80%; or	
(b) severe permanent vestibular disturbance.	
Comment about appropriate level of ISV	
An ISV in the lower half of the range will be appropriate if there is no speech impairment or tinnitus.	
An ISV in the upper half of the range will be appropriate if there is speech impairment and tinnitus.	

32 Moderate ear injury

Definition of injury	11 to 25
The injury involves—	
(a) a binaural hearing loss of at least 20% but less than 50%; or	
(b) significant permanent vestibular disturbance.	

Comment about appropriate level of ISV	
An ISV at or near the top of the range will be appropriate if there are problems associated with the injury, for example, severe tinnitus, moderate vertigo, a moderate vestibular disturbance or headaches.	

33 Minor ear injury

	Definition of injury	
	The injury involves a binaural hearing loss of less than 20%.	
	Comment	
	• This item covers the bulk of hearing impairment cases.	
	• The injury is not to be judged simply by the degree of hearing loss.	
	• There will often be a degree of tinnitus present.	
	There may also be minor vertigo or a minor vestibular disturbance causing loss of balance.	
	A vestibular disturbance may increase the level of ISV.	
33.1	Moderate tinnitus or hearing loss, or both	6 to 10
33.2	Mild tinnitus with some hearing loss	4 to 5

33.3	Slight or occasional tinnitus with slight hearing loss or an occasional vestibular disturbance, or both	
	resilvatar distarbance, or both	

Division 4 Impairment of taste or smell

34 Total loss of taste or smell, or both

Comment about appropriate level of ISV	6 to 9
• An ISV at or near the bottom of the range will be appropriate if there will be a total loss of either taste or smell.	
• An ISV at or near the top of the range will be appropriate if there will be a total loss of both taste and smell.	

35 Partial loss of smell or taste, or both

Comment about appropriate level of ISV	0 to 5
• An ISV at or near the bottom of the range will be appropriate if there will be a partial loss of either taste or smell.	
• An ISV at or near the top of the range will be appropriate if there will be a partial loss of both taste and smell.	

Part 5 Injuries to internal organs

Division 1 Chest injuries

Example of factor affecting ISV assessment for items 36 to 39	
the level of any reduction in the capacity for employment and enjoyment of life	

36 Extreme chest injury

Comment	46 to 65
The injury will involve severe traumatic injury to the chest, or a large majority of the organs in the chest cavity, causing a high level of disability and ongoing medical problems.	
Comment about appropriate level of ISV	
An ISV at or near the top of the range will be appropriate if there will be total removal of 1 lung or serious heart damage, or both, with serious and prolonged pain and suffering and significant permanent scarring.	

37 Serious chest injury

Comment	21 to 45
Comment	

	l	[
	The injury will involve serious traumatic injury to the chest or organs in the chest cavity, causing serious disability and ongoing medical problems.	
	Examples of the injury	
	• a trauma to 1 or more of the following, causing permanent damage, physical disability and impairment of function—	
	• the chest	
	• the heart	
	• 1 or both of the lungs	
	• the diaphragm	
	• an injury that causes the need for oxygen therapy for about 16 to 18 hours a day	
	Example of factors affecting ISV assessment	
	The need for a permanent tracheostomy	
	Comment about appropriate level of ISV	
	An ISV at or near the top of the range will be appropriate if, after recovery, there are both of the following—	
	(a) serious impairment to cardio-pulmonary function;	
	(b) whole person impairment for the injury of, or of nearly, 40%.	

38 Moderate chest injury

E	xample of the injury	11 to 20
tr or m	ne injury will involve serious raumatic injury to the chest or rgans in the chest cavity, causing noderate disability and ongoing nedical problems	
	examples of factors affecting ISV ssessment	
•	duration and intensity of pain and suffering	
•	the degree of permanent impairment of lung or cardiac function, as evidenced by objective test results	
•	the need for a temporary tracheostomy for short-term airway management	
	Comment about appropriate level f ISV	
•	An ISV at or near the bottom of the range will be appropriate if there will be the loss of a breast without significant adverse psychological reaction.	
•	An ISV in the lower half of the range will be appropriate if there was a pneumothorax, or haemothorax, requiring intercostal catheter insertion.	
,	An ISV at or near the top of the range will be appropriate if there are multiple rib fractures causing—	

(a) a flail segment (flail chest) requiring mechanical ventilation in the acute stage; and	
(b) moderate permanent impairment of cardio-pulmonary function.	

39 Minor chest injury

	Examples of factors affecting ISV assessment for items 39.1 and 39.2	
	• complexity of any fractures	
	• extent of injury to underlying organs	
	• extent of any disability	
	• duration and intensity of pain and suffering	
39.1	Complicated or significant fracture, or internal organ injury, that substantially resolves	5 to 10
	Comment	
	The injury will involve significant or complicated fractures, or internal injuries, that cause some tissue damage but no significant long-term effect on organ function.	
	Examples of the injury	
	multiple fractures of the ribs or sternum, or both, that may cause cardio-pulmonary contusion	

	from the chest wall or sternocostal or costochondral joints. Examples of the injury a single penetrating wound,	
	 injury to internal organs. There may be persistent pain from the chest, for example, from the about well or 	
	The injury will involve a soft tissue injury, minor fracture, or minor and non-permanent	
	Comment	
39.2	Soft tissue injury, minor fracture or minor internal organ injury	0 to 4
	• An ISV at or near the top of the range will be appropriate if the injury causes significant persisting pain and significant activity restriction.	
	• An ISV at or near the bottom of the range will be appropriate if there is a fractured sternum that substantially resolves, and there is some ongoing pain and activity restriction.	
	Comment about appropriate level of ISV	
	internal injuries that cause some tissue damage but no significant long-term effect on organ function	

- an injury to the lungs caused by the inhalation of toxic fumes or smoke that will not permanently interfere with lung function
- a soft tissue injury to the chest wall, for example, a laceration or serious seatbelt bruising
- fractured ribs or a minor fracture of the sternum causing serious pain and disability for weeks, without internal organ damage or permanent disability

Comment about appropriate level of ISV

- An ISV at or near the bottom of the range will be appropriate if there is a soft tissue injury from which the injured person will fully recover.
- An ISV at or near the top of the range will be appropriate if there is an injury causing a small pneumothorax that does not require intercostal catheter insertion, and from which the injured person will fully recover.

Division 2 Lung injury other than asthma

General comment for items 40 to 43	
------------------------------------	--

The level of an ISV for lung disease often reflects the fact that the disease is worsening and there is a risk of the development of secondary medical consequences.

Examples of factors affecting ISV

Examples of factors affecting ISV assessment for items 40 to 43

- a history of smoking tobacco will reduce the level of ISV
- adverse psychological reaction may increase the level of ISV

40 Extreme lung injury

	46 to 65
Examples of the injury	
diagnosed lung cancer	
lung disease involving serious disability causing severe pain and dramatic impairment of function and quality of life	
a recurrent pulmonary embolism resulting in failure of the right side of the heart requiring a lung transplant, heart transplant or both	
Additional examples of factors affecting ISV assessment	
• age	
• likelihood of progressive worsening	
duration and intensity of pain and suffering	

41 Serious lung injury

41.1	Serious lung injury if progressive worsening of lung function	25 to 45
	Example of item 41.1	
	lung disease, for example, emphysema, causing—	
	 significantly reduced and worsening lung function 	
	 prolonged and frequent coughing 	
	• disturbance of sleep	
	 restriction of physical activity, employment and enjoyment of life 	
	Additional examples of factors affecting ISV assessment for item 41.1	
	• the possibility of lung cancer developing may increase the level of ISV	
	• the need for continuous oxygen therapy	
41.2	Serious lung injury if no progressive worsening of lung function	11 to 24
	Examples of item 41.2	
	lung disease causing breathing difficulties, short of disabling breathlessness, requiring frequent use of an inhaler	

Schedule 4

• lung disease causing a significant effect on employment and social life, including inability to tolerate a smoky environment, with an uncertain prognosis	
 a recurrent pulmonary embolism causing pulmonary hypertension and cor pulmonale 	

42 Moderate lung injury

Examples of the injury	6 to 10
bronchitis that does not cause serious symptoms, with little or no serious or permanent effect on employment or social life	
a pulmonary embolism requiring anticoagulant therapy for at least 1 year or pulmonary endarterectomy	

43 Minor lung injury

Examples of the injury	0 to 5
 lung disease causing slight breathlessness, with— 	
(a) no effect on employment; and	
(b) the likelihood of substantial and permanent recovery within a few years after the injury is caused	

a pulmonary embolism requiring anticoagulant therapy for less than 1 year
 Comment about appropriate level of ISV
 An ISV at or near the bottom of the range will be appropriate if there is lung disease causing temporary

aggravation of bronchitis, or other chest problems, that will resolve

within a few months.

Division 3 Asthma

44 Extreme asthma

(Comment	31 to 55
	The most serious cases may confine a person to the home and destroy capacity for employment.	
	Example of the injury	
	severe and permanent disabling asthma causing—	
•	 prolonged and frequent coughing 	
	• disturbance of sleep	
	 severe restriction of physical activity and enjoyment of life 	
•	 gross reduction of capacity for employment 	

45 Severe asthma

Example of the injury	11 to 30
chronic asthma, with a poor prognosis, causing—	
• breathing difficulties	
• the need to frequently use an inhaler	
• significantly reduced capacity for employment.	

46 Moderate asthma

Example of the injury	6 to 10
asthma, with symptoms that include bronchitis and wheezing, affecting employment or social life	

47 Minor asthma

Example of the injury	0 to 5
asthma with minor symptoms that has no effect on employment or social life	
Comment about appropriate level of ISV	
An ISV at or near the bottom of the range will be appropriate if there is asthma treated by a general practitioner that will resolve within 1 year after the injury is caused.	

Division 4 Injuries to male reproductive system

General comment for items 48 to 51

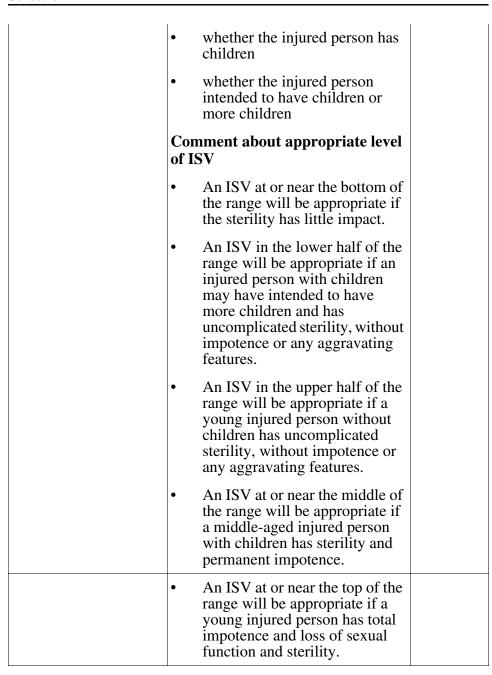
- This division applies to injuries caused by physical trauma rather than as a secondary result of a mental disorder.
- For a mental disorder that causes loss of reproductive system function, see part 2 (Mental disorders).
- Sterility is usually either—
 - (a) caused by surgery, chemicals or disease; or
 - (b) caused by a traumatic injury that is often aggravated by scarring.

Examples of factors affecting ISV assessment for items 48 to 51

- adverse psychological reaction
- effect on social and domestic life

48 Impotence and sterility

Additional examples of factors affecting ISV assessment	5 to 37
• age	



49 Loss of part or all of penis

Additional examples of factors affecting ISV assessment	5 to 25
• extent of the penis remaining	
• availability of a prosthesis	
• extent to which sexual activity will be possible	

50 Loss of both testicles

Comment	
See item 48 because sterility results.	
Additional example of factor affecting ISV assessment	
level of any pain or residual scarring	

51 Loss of 1 testicle

Additional example of factors affecting ISV assessment	2 to 10
age, cosmetic damage or scarring	
Comment about appropriate level of ISV	
An ISV at or near the bottom of the range will be appropriate if the injury does not reduce reproductive capacity.	

Division 5 Injuries to female reproductive system

	General comment for items 52 to 54
	This division applies to injuries caused by physical trauma rather than as a secondary result of a mental disorder.
	For a mental disorder that causes loss of reproductive system function, see part 2 (Mental disorders).
	Examples of factors affecting ISV assessment for items 52 to 54
	extent of any physical trauma
•	whether the injured person has children
	whether the injured person intended to have children or more children
•	age
•	scarring
	depression or adverse psychological reaction
	effect on social and domestic life

52 Infertility

52.1	Infertility causing severe effects	16 to 35
------	------------------------------------	----------

	Example of item 52.1	
	infertility with severe depression, anxiety and pain	
52.2	Infertility causing moderate effects	9 to 15
	Example of item 52.2	
	infertility without any medical complication if the injured person has a child or children	
	Comment about appropriate level of ISV for item 52.2	
	An ISV at or near the top of the range will be appropriate if there is significant adverse psychological reaction.	
52.3	Infertility causing minor effects	0 to 8
	Example of item 52.3	
	infertility if—	
	(a) the injured person was unlikely to have had children, for example, because of age; and	
	(b) there is little or no adverse psychological reaction	

Any other injury to the female reproductive system

53.1	Post-menopausal hysterectomy	5 to 15
53.2	Female impotence	5 to 15
	Comment for item 53.2	
	The injury may be correctable by surgery.	

	Additional example of factors affecting ISV assessment for item 53.2	
	the level of sexual function or the extent of any corrective surgery	
53.3	An injury causing an inability to give birth by normal vaginal delivery, for example, because of pelvic ring disruption or deformity	4 to 15
	Comment for item 53.3	
	The injury may be correctable by surgery.	
53.4	Injury to female genitalia or reproductive organs, or both	3 to 25
	Comment about appropriate level of ISV for item 53.4	
	• An ISV at or near the bottom of the range will be appropriate if there is a laceration or tear with good repair.	
	 An ISV at or near the middle of the range will be appropriate if the injury causes development of a prolapse or fistula. 	
	An ISV at or near the top of the range will be appropriate if the injury causes the early onset of menopause or irregular hormonal activity.	
53.5	Reduced fertility, caused by, for example, trauma to ovaries or fallopian tubes	3 to 8
	Comment about appropriate level of ISV for item 53.5	

An ISV in the lower half of the range will be appropriate if the injury is caused by a delay in diagnosis of an ectopic pregnancy.	
--	--

54 Failed sterilisation leading to unwanted pregnancy

54.1	If no child is born and there is no serious adverse psychological reaction Comment for item 54.1 For a mental disorder, see part 2 (Mental disorders).	3 to 10
54.2	If a child is born Comment about appropriate level of ISV for item 54.2 An ISV at or near the top of the range will be appropriate if there is a difficult pregnancy or birth, or both, followed by medical problems, for example, post-natal depression.	15 to 25

Division 6 Injuries to digestive system

Subdivision 1 Injury caused by trauma

55 Extreme injury to the digestive system caused by trauma

	Examples of the injury	19 to 40
--	------------------------	----------

severe permanent damage to the digestive system, with ongoing debilitating pain and discomfort, diarrhoea, nausea and vomiting that—	
(a) are not controllable by drugs; and	
(b) cause weight loss of at least 20%.	
Note—	
Digestive system is defined in schedule 8 (Dictionary).	
• an injury to the throat requiring a permanent gastrostomy	
Comment about appropriate level of ISV	
• An ISV at or near the bottom of the range will be appropriate if there is an injury to the throat requiring a temporary gastrostomy for more than 1 year and permanent dietary changes, for example, a requirement for a soft food diet.	
• An ISV at or near the top of the range will be appropriate if there is an injury to the throat requiring a permanent gastrostomy, with significant ongoing symptoms.	
Examples of factors affecting ISV assessment	
• the extent of any voice or	

need for ongoing endoscopic procedures	
--	--

56 Serious injury to the digestive system caused by trauma

, ,		•
	Examples of the injury	11 to 18
	a serious injury causing long-term complications aggravated by physical strain	
	an injury requiring a feeding tube for between 3 and 12 months	
	Examples of factors affecting ISV assessment	
	• the extent of any ongoing voice or speech impairment	
	 whether a feeding tube was required, and if so, for how long it was required 	

57 Moderate injury to the digestive system caused by trauma

Examples of the injury	6 to 10
 a simple penetrating stab wound, causing some permanent tissue damage, but with no significant long-term effect on digestive function an injury requiring a feeding tube for less than 3 months 	
Examples of factors affecting ISV assessment	

- whether a feeding tube was required, and if so, for how long it was required
- whether dietary changes are required to reduce the risk of aspiration because of impaired swallowing

58 Minor injury to the digestive system caused by trauma

Examples of the injury a soft tissue injury to the abdomen wall, for example, a laceration or serious seatbelt bruising to the abdomen or flank, or both a minor injury to the throat or tongue causing temporary difficulties with swallowing or speech a laceration of the tongue requiring suturing

Subdivision 2 Injury not caused by trauma

General comment for items 59 to 62	
62	

There is a marked difference between those comparatively rare cases having a long-term or even permanent effect on quality of life and cases in which the only ongoing symptom is an allergy, for example, to specific foods, that may cause short-term illness.

59 Extreme injury to the digestive system not caused by trauma

]	Example of the injury	13 to 35
S	severe toxicosis—	
	(a) causing serious acute pain, vomiting, diarrhoea and fever, requiring hospitalisation for days or weeks; and	
	(b) also causing 1 or more of the following—	
	 ongoing incontinence 	
	 haemorrhoids 	
	• irritable bowel syndrome; and	
	(c) having a significant impact on the capacity for employment and enjoyment of life	
	Comment about appropriate level of ISV	

An ISV in the lower half of the range will be appropriate if the injury causes a chronic infection, that requires prolonged hospitalisation, that will not resolve after antibiotic treatment for 1 year.

60 Serious injury to the digestive system not caused by trauma

Examples of the injury	6 to 12
 serious but short-term food poisoning causing diarrhoea and vomiting— 	
(a) diminishing over 2 to 4 weeks; and	
(b) with some remaining discomfort and disturbance of bowel function and impact on sex life and enjoyment of food, over a few years	
• constant abdominal pain, causing significant discomfort, for up to 18 months caused by a delay in diagnosis of an injury to the digestive system	
Comment about appropriate level of ISV	
• An ISV at or near the top of the range will be appropriate if there is an adverse response to the administration of a drug that—	
(a) requires admission to an intensive care unit; and	

(b) does not cause any permanent impairment; and
(c)	causes the need for ongoing drug therapy for life.
ra	n ISV in the upper half of the nge will be appropriate if a ronic infection—
(a)	nequires prolonged hospitalisation and additional treatment; and
(b) will be resolved by antibiotic treatment within 1 year.
the the the	n ISV at or near the bottom of e range will be appropriate if ere is an adverse response to e administration of a drug at—
(a)	requires admission to an intensive care unit; and
(b) does not cause any permanent impairment; and
(c)	does not cause the need for ongoing drug therapy for life.

61 Moderate injury to the digestive system not caused by trauma

Examples of the injury	3 to 5
• food poisoning—	

C	causing significant discomfort, stomach cramps, change of bowel function and fatigue; and	
	requiring hospitalisation for days; and	
	with symptoms lasting a ew weeks; and	
ŗ	From which the injured person will fully recover within 1 or 2 years	
antibi witho hospit	fection that is resolved by otic treatment, with or ut additional treatment in tal, within 3 months after jury is caused	
admir causir contir more	verse response to the nistration of a drug, ng any of the following nuing over a period of than 7 days and requiring talisation—	
(a) v	omiting;	
(b) s	shortness of breath;	
(c) h	nypertension;	
(d) s	kin irritation	

62 Minor injury to the digestive system not caused by trauma

Examples of the injury	0 to 2
disabling pain, cramps and diarrhoea, ongoing for days or weeks	

- a localised infection, requiring antibiotic treatment, that heals within 6 weeks after the start of treatment
- an adverse response to the administration of a drug, causing any of the following continuing over a period of not more than 7 days, and not requiring hospitalisation—
 - (a) vomiting;
 - (b) shortness of breath;
 - (c) hypertension;
 - (d) skin irritation
- intermittent abdominal pain for up to 6 months caused by a delay in diagnosis of an injury to the digestive system

Division 7 Kidney or ureter injuries

General comment for items 63 to 66

An injury to a ureter or the ureters alone, without loss of, or serious damage to, a kidney will generally be assessed under item 65 or 66.

Examples of factors affecting ISV assessment for items 63 to 66

• age

 risk of ongoing kidney or ureter problems, complications or symptoms 	
 need for future medical procedures 	

63 Extreme injury to kidneys or ureters

63.1	Loss of both kidneys causing loss of renal function and requiring permanent dialysis or transplant	56 to 75
63.2	Serious damage to both kidneys, requiring temporary or intermittent dialysis	31 to 55
	Examples of factors affecting ISV assessment	
	 the effect of dialysis and loss of kidney function on activities of daily living 	
	the length of time for which dialysis was required or the frequency of intermittent dialysis	
	 ongoing requirement for medication, for example, to control blood pressure 	
	 whether the injury caused the need for dietary changes, and if so, for how long 	
	Comment about appropriate level of ISV	

• An ISV at or near the bottom of the range will be appropriate if dialysis was required for an initial 3-month period, with intermittent dialysis required after that.	
 An ISV at or near the top of the range will be appropriate if the injury required dialysis for about 1 year and ongoing dietary changes and medication. 	

64 Serious injury to kidneys or ureters

Comment	19 to 30	
	ay require temporary ss than 3 months.	
Example of t	he injury	
damage to, an	ey if there is severe ad a risk of loss of ne other kidney	
Comment ab	out appropriate level	
	e risk of loss of e other kidney, the V.	

65 Moderate injury to kidneys or ureters

Examples of the injury	11 to 18
• loss of 1 kidney, with no damage to the other kidney	

 an injury to a ureter or the ureters that requires surgery or placement of stents

66 Minor injury to kidneys or ureters

Example of the injury 0 to 10 a laceration or contusion to 1 or both of the kidneys

Comment about appropriate level of ISV

- An ISV at or near the bottom of the range will be appropriate if there is an injury to a kidney causing a contusion.
- An ISV at or near the top of the range will be appropriate if a partial removal of a kidney is required.

Division 8 Liver, gall bladder or biliary tract injuries

Examples of factors affecting ISV assessment for items 67 to 70

- whether there are recurrent episodes of infection or obstruction
- whether there is a risk of developing biliary cirrhosis

67 Extreme injury to liver, gall bladder or biliary tract

Example of the injury 51 to 70 loss, or injury causing effective loss, of liver function, requiring constant substitutional therapy **Comment about appropriate level** of ISV An ISV at or near the bottom of the range will be appropriate if there are recurrent episodes of liver failure that require hospital admission and medical management but do not require liver transplantation. An ISV at or near the top of the range will be appropriate if the injury requires liver

68 Serious injury to liver, gall bladder or biliary tract

Example of the injury	36 to 50
serious damage causing loss of over 30% of the tissue of the liver, but with some functional capacity of the liver remaining	

transplantation.

69 Moderate injury to liver, gall bladder or biliary tract

Example of the injury	16 to 35
a laceration or contusion to the liver, with a moderate effect on liver function	

Comment about appropriate level of ISV An ISV at or near the bottom of the range will be appropriate if the injury causes impaired liver function with symptoms of intermittent nausea and vomiting. An ISV at or near the bottom of the range will also be appropriate if there is a gall bladder injury with recurrent infection or symptomatic stone disease, the symptoms of which may include, for example, pain or jaundice. An ISV at or near the middle of the range will be appropriate if the injury involves removal of the gall bladder causing a bile duct injury. An ISV at or near the top of the range will be appropriate if surgery is required to remove not more than 30% of the liver; or bile ducts require repair, for example, placement of stents. An ISV at or near the top of the range will also be appropriate if there is an injury to the gall bladder, that despite biliary surgery, causes ongoing symptoms, infection or the need for further endoscopic surgery.

70 Minor injury to liver, gall bladder or biliary duct

Comment

3 to 15

An injury within this item should not require surgery to the liver.

Example of the injury

a laceration or contusion to the liver, with a minor effect on liver function

Comment about appropriate level of ISV

An ISV in the lower half of the range will be appropriate if there is an uncomplicated removal of the gall bladder with no ongoing symptoms.

Division 9 Bowel injuries

Examples of factors affecting ISV assessment for items 71 to 74

- age
- risk of ongoing bowel problems, complications or symptoms
- need for future surgery
- the degree to which dietary changes are required to manage chronic pain or diarrhoea caused by the injury

71 Extreme bowel injury

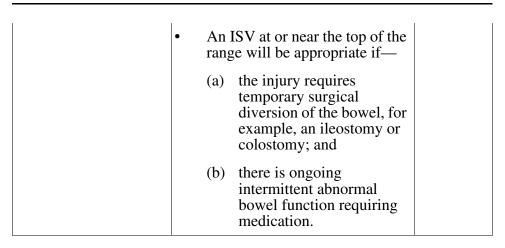
Example of the injury	41 to 60
an injury causing a total loss of natural bowel function and dependence on colostomy	

72 Serious bowel injury

Example of the injury	19 to 40
a serious abdominal injury causing either or both of the following—	
(a) impairment of bowel function (which often requires permanent or long-term colostomy, leaving disfiguring scars);	
(b) restrictions on employment and diet	

73 Moderate bowel injury

Comment about appropriate level of ISV	7 to 18
• An ISV at or near the bottom of the range will be appropriate if—	
(a) the injury requires an ileostomy or colostomy for less than 3 months; and	
(b) bowel function returns to normal; and	
(c) there are no ongoing symptoms.	



74 Minor bowel injury

Example of the injury	3 to 6
an injury causing tears to the bowel, with minimal ongoing bowel problems	

Division 10 Bladder, prostate or urethra injuries

Examples of factors affecting ISV assessment for items 75 to 78
• age
risk of ongoing bladder, prostate or urethra problems, complications or symptoms
need for future surgery

75 Extreme bladder, prostate or urethra injury

Example of the injury	40 to 60
an injury causing a complete loss of bladder function and control, with permanent dependence on urostomy	

76 Serious bladder, prostate or urethra injury

Example of the injury	19 to 39
an injury causing serious impairment of bladder control, with some incontinence Comment about appropriate level of ISV	
An ISV in the upper half of the range will be appropriate if there is serious ongoing pain.	

77 Moderate bladder, prostate or urethra injury

Example of the injury	7 to 18
an injury causing continued impairment of bladder control, with minimal incontinence and minimal pain	
Comment about appropriate level of ISV	

- An ISV at or near the bottom of the range will be appropriate if there is a laceration of the urethra, that required surgical repair and caused intermittent infection or bladder dysfunction.
- An ISV at or near the top of the range will be appropriate if there is—
 - (a) increased urinary frequency of more than once every 2 hours throughout the day and more than 3 times at night that is unresponsive to treatment; or
 - (b) an ongoing requirement for minor surgery, for example, cystoscopy or urethral dilation.

78 Minor bladder, prostate or urethra injury

Example of the injury	3 to 6
a bladder injury, from which the injured person will fully recover, with some relatively long-term interference with natural bladder function	

Division 11 Spleen and pancreas injuries

79 Injuries to the pancreas

Comment about appropriate level of ISV	10 to 35
• An ISV at or near the bottom of the range will be appropriate if there is a contusion to the pancreas that heals.	
• An ISV at or near the middle of the range will be appropriate if there are chronic symptoms, for example, pain or diarrhoea.	
• An ISV at or near the top of the range will be appropriate if—	
(a) there are chronic symptoms with significant weight loss of between 10% and 20% of body weight, and pancreatic enzyme replacement is required; or	
(b) an injury to the pancreas causes diabetes.	
Examples of factors affecting ISV assessment	
the extent of any ongoing risk of internal infection and disorders, for example, diabetes	
• the need for, and outcome of, further surgery, for example, surgery to manage pain caused by stone disease, infection or an expanding pseudocyst	

80 Loss of spleen (complicated)

Example of the injury	0 to 20
Example of the injury loss of spleen if there will be a risk, that is not minor, of ongoing internal infection and disorders caused by the loss	8 to 20
Comment about appropriate level of ISV	
• An ISV at or near the bottom of the range will be appropriate if the injury leads to a splenectomy, with intermittent symptoms of pain, nausea and vomiting that settle.	
• An ISV at or near the middle of the range will be appropriate if—	
(a) the injury leads to a splenectomy, with serious infection after the splenectomy; and	
(b) the infection requires surgical or radiological intervention.	
• An ISV at or near the top of the range will be appropriate if the injury leads to a splenectomy, with portal vein thrombosis after the splenectomy.	

81 Injury to the spleen or uncomplicated loss of spleen

Example of the injury	0 to 7
laceration or contusion to the spleen that—	

- (a) has been radiologically confirmed; and
- (b) has no ongoing bleeding; and
- (c) is managed conservatively; and
- (d) resolves fully

Comment about appropriate level of ISV

An ISV at or near the top of the range will be appropriate if there has been removal of the spleen (splenectomy), with little or no risk of ongoing infections and disorders caused by the loss of the spleen.

Division 12 Hernia injuries

82 Severe hernia

Example of the injury	11 to 20
a hernia if after repair there is either or both—	
(a) ongoing pain; or	
(b) a restriction on physical activities, sport or employment	

83 Moderate hernia

Example of the injury	6 to 10
a hernia that after repair has some real risk of recurring in the short-term	

84 Minor hernia

Example of the injury	0 to 5
an uncomplicated inguinal hernia, whether or not repaired	

Part 6 Orthopaedic injuries

Division 1 Cervical spine injuries

General comment for items 85 to 89

- This division does not apply to the following injuries (that are dealt with in items 1 to 3)—
 - quadriplegia
 - paraplegia
 - hemiplegia or severe paralysis of more than 1 limb.
- Cervical spine injuries, other than those dealt with in items 1 to 3, range from cases of very severe disability to cases of a minor strain, with no time off work and symptoms only suffered for 2 or 3 weeks.

•	Symptoms associated with nerve root compression or damage can not be taken into account in assessing an ISV under item 85, 86 or 87 unless objective signs are present of nerve root compression or damage, for example— • CT or MRI scans or other radiological evidence • muscle wasting	
	clinical findings of deep tendon reflex loss, motor weakness and loss of sensation.	

85 Extreme cervical spine injury

Comment	41 to 75
These are extremely severe injuries that cause gross limitation of movement and serious interference with performance of daily activities.	
The injury will involve significant upper or lower extremity impairment and may require the use of an adaptive device or prosthesis.	
Examples of the injury	
• a total neurological loss at a single level	
• severe multilevel neurological dysfunction	

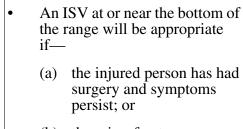
 structural compromise of the spinal canal with extreme upper or lower extremity motor and sensory impairments fractures involving more than 50% compression of a vertebral body with neural compromise Comment about appropriate level of ISV 	
 An ISV at or near the bottom of the range will be appropriate if there is whole person impairment of about 29%. An ISV at or near the top of the range will be appropriate if there is a cervical spine injury causing monoplegia of the dominant upper limb and whole person impairment of at least 60%. 	

86 Serious cervical spine injury

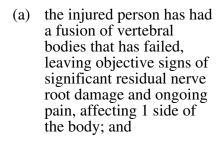
Comment	16 to 40
• The injury will cause serious upper extremity impairment or serious permanent impairment of the cervical spine.	
• The injury may involve—	
(a) a change of motion segment integrity; or	
(b) bilateral or multilevel nerve root compression or damage.	
Examples of the injury	

 loss of motion in a motion segment because of a surgical or post-traumatic fusion a fracture involving more than 25% compression of 1 vertebral body 	
 an injury showing objective signs of nerve root damage after surgery 	

Comment about appropriate level of ISV



- (b) there is a fracture involving 25% compression of 1 vertebral body.
- An ISV in the middle of the range will be appropriate if there is a fracture involving about 50% compression of a vertebral body, with ongoing pain.
- An ISV at or near the top of the range will be appropriate if—



(b) there is whole person impairment of about 28%.

87 Moderate cervical spine injury—fracture, disc prolapse or nerve root compression or damage

5 to 15 Comment about appropriate level of ISV An ISV at or near the top of the range will be appropriate if there is a disc prolapse for which there is radiological evidence at an anatomically correct level; and there are symptoms of pain and 3 or more of the following objective signs that are anatomically localised to an appropriate spinal nerve root distribution— (i) sensory loss; (ii) loss of muscle strength; (iii) loss of reflexes; (iv) unilateral atrophy; and

• 1	(c) the impairment has not improved after non-operative treatment. An ISV of about 10 will be appropriate if there is a fracture of a vertebral body with up to 25% compression, and ongoing pain.	
t f (1 f	An ISV at or near the bottom of he range will be appropriate for an uncomplicated fracture of a posterior element of 1 or more of the vertebral segments, for example, spinous or transverse processes, without neurological impairment.	

88 Moderate cervical spine injury—soft tissue injury

Comment	5 to 10
The injury will cause moderate permanent impairment, for which there is objective evidence, of the cervical spine.	
Comment about appropriate level of ISV	
An ISV of not more than 10 will be appropriate if there is whole person impairment of 8% caused by a soft tissue injury for which there is no radiological evidence.	

89 Minor cervical spine injury

	Comment	0 to 4
	Comment	0 to 4

• Injuries within this item include a whiplash injury with no ongoing symptoms, other than symptoms that are merely a nuisance, remaining more than 18 months after the injury is caused.	
• There will be no objective signs of neurological impairment.	
Example of the injury	
a soft tissue or whiplash injury if symptoms are minor and the injured person recovers, or is expected to recover, from the injury to a level where the injury is merely a nuisance within 18 months after the injury is caused	
Comment about appropriate level of ISV	
• An ISV at or near the bottom of the range will be appropriate if the injury will resolve without any ongoing symptoms within months after the injury is caused.	
 An ISV at or near the top of the range will be appropriate if the injury, despite improvement, causes headaches and some ongoing pain. 	

Division 2 Thoracic spine or lumbar spine injuries

General comment for items 90 to 94
• This division does not apply to the following injuries (that are dealt with in items 1 to 3)—
• quadriplegia
• paraplegia
hemiplegia or severe paralysis of more than 1 limb.
• Thoracic or lumbar spine injuries, other than those dealt with in items 1 to 3, range from cases of very severe disability to cases of a minor strain, with no time off work and symptoms suffered only for 2 or 3 weeks.
Symptoms associated with nerve root compression or damage can not be taken into account in assessing an ISV under item 90, 91 or 92 unless objective signs are present of nerve root compression or damage, for example—
CT or MRI scans or other radiological evidence
muscle wasting

 clinical findings of deep tendon reflex loss, motor weakness and loss of sensation.

90 Extreme thoracic or lumbar spine injury

Comment	36 to 60
These are extremely severe injuries causing gross limitation of movement and serious interference with performance of daily activities. There may be some motor or sensory loss, and some impairment of bladder, ano-rectal or sexual function.	
Example of the injury	
a fracture involving compression of a thoracic or lumbar vertebral body of more than 50%, with neurological impairment	
Comment about appropriate level of ISV	
• An ISV at or near the bottom of the range will be appropriate if there is whole person impairment for the injury of 25%.	
• An ISV at or near the top of the range will be appropriate if there is whole person impairment for the injury of at least 45%.	

91 Serious thoracic or lumbar spine injury

Co	omment	16 to 35
•	The injury will cause serious permanent impairment in the thoracic or lumbar spine.	
•	The injury may involve—	
	(a) bilateral or multilevel nerve root damage; or	
	(b) a change in motion segment integrity, for example, because of surgery.	
Ex	cample of the injury	
co	racture involving at least 25% mpression of 1 thoracic or lumbar rtebral body	
	omment about appropriate level ISV	
•	An ISV at or near the bottom of the range will be appropriate if—	
	(a) the injured person has had surgery and symptoms persist; or	
	(b) there is a fracture involving 25% compression of 1 vertebral body.	
•	An ISV in the middle of the range will be appropriate if there is a fracture involving 50% compression of a vertebral body, with ongoing pain.	

range injure	SV at or near the top of the will be appropriate if the ed person has had a fusion rebral bodies that has	
	leaving objective signs of significant residual nerve root damage and ongoing pain, affecting 1 side of the body; and	
	causing whole person impairment of 24%.	

92 Moderate thoracic or lumbar spine injury—fracture, disc prolapse or nerve root compression or damage

Comment about approf ISV	ropriate level 5 to 15
An ISV at or near range will be app	
which there evidence at a	c prolapse for is radiological an correct level;
following ob that are anat	r more of the pjective signs, omically an appropriate root
(i) sensory	loss;
(ii) loss of strength	
(iii) loss of	reflexes;

(iv) unilateral atrophy; and	
(c) the impairment has not improved after non-operative treatment.	
• An ISV of about 10 will be appropriate if there is a fracture of a vertebral body with up to 25% compression, and ongoing pain.	
• An ISV at or near the bottom of the range will be appropriate for an uncomplicated fracture of a posterior element of 1 or more of the vertebral segments, for example spinous or transverse processes, without neurological impairment.	

93 Moderate thoracic or lumbar spine injury—soft tissue injury

Comment	5 to 10
The injury will cause moderate permanent impairment, for which there is objective evidence, of the thoracic or lumbar spine.	
Comment about appropriate level of ISV	
An ISV of not more than 10 will be appropriate if there is whole person impairment of 8% caused by a soft tissue injury for which there is no radiological evidence.	

94 Minor thoracic or lumbar spine injury

Example of the injury

0 to 4

a soft tissue injury of the thoracic or lumbar spine with no—

- significant clinical findings
- fractures
- documented neurological impairment
- significant loss of motion segment integrity
- other objective signs of impairment relating to the injury

Comment about appropriate level of ISV

- An ISV at or near the top of the range will be appropriate, whether or not the injured person continues to suffer some ongoing pain, if the injury will substantially reach maximum medical improvement, with only minor symptoms, within about 18 months after the injury is caused.
- An ISV at or near the bottom of the range will be appropriate if the injury will resolve without any ongoing symptoms within months after the injury is caused.

Division 3 Shoulder injuries

General comment for items 95 to 98

- Injuries under items 95 to 98 include subluxations or dislocations of the sternoclavicular joint, acromioclavicular joint or glenohumeral joint.
- Soft tissue injuries may involve the musculoligamentous supporting structures of the joints.
- Fractures may involve the clavicle, the scapula (shoulder blade) and the humerus.

Comment about appropriate level of ISV for items 95 to 98

An ISV at or near the top of the range will generally only be appropriate if the injury is to the shoulder of the dominant upper limb.

95 Extreme shoulder injury

Comment	31 to 50
These are the most severe traumatic injuries causing gross permanent impairment.	
Examples of the injury	

- a severe fracture or dislocation, with secondary medical complications
- joint disruption with poor outcome after surgery
- degloving
- permanent nerve palsies

Additional comment about appropriate level of ISV

An ISV at or near the top of the range will be appropriate if there is whole person impairment of 45% and complete loss of all shoulder function of the dominant upper limb.

96 Serious shoulder injury

Comment	16 to 30
The injury will involve serious trauma to the shoulder causing serious permanent impairment.	
Examples of the injury	
a crush injury	
a serious fracture with secondary arthritis	
 nerve palsies from which the injured person will partially recover 	
established non-union of a clavicular or scapular fracture despite open reduction and internal fixation (ORIF)	

 established non-union of a clavicular or scapular fracture if surgery is not appropriate or not possible, and there is significant functional impairment

Additional comment about appropriate level of ISV

An ISV at or near the top of the range will be appropriate if there is whole person impairment for the injury of 25% and the injury is to the dominant upper limb.

97 Moderate shoulder injury

Examples of the injury

6 to 15

- traumatic adhesive capsulitis with discomfort, limitation of movement and symptoms persisting or expected to persist for about 2 years
- permanent and significant soft tissue disruption, for example, from tendon tears or ligament tears
- a fracture, from which the injured person has made a reasonable recovery, requiring open reduction and internal fixation
- nerve palsies from which the injured person has made a good recovery
- painful persisting dislocation of the acromioclavicular joint

 an injury to the sternoclavicular joint causing permanent, painful instability

Additional comment about appropriate level of ISV

- An ISV at or near the bottom of the range will be appropriate if there is whole person impairment for the injury of 6%.
- An ISV at or near the top of the range will be appropriate if there is whole person impairment for the injury of 12% and the injury is to the dominant upper limb.

98 Minor shoulder injury

Examples of the injury soft tissue injury with considerable pain from which the injured person makes an almost full recovery in less than 18 months fracture from which the injured person has made an uncomplicated recovery strain injury of the acromioclavicular joint or sternoclavicular joint

Division 4 Amputation of upper limbs

Comment about appropriate level of ISV for items 99 to 100.3

An ISV at or near the top of the range will generally only be appropriate if the amputation is of the dominant upper limb.

99 Loss of both upper limbs, or loss of 1 arm and extreme injury to the other arm

Comment	55 to 85
The effect of the injury is to reduce the injured person to a state of considerable helplessness.	
Examples of factors affecting ISV assessment	
• whether the amputations are above or below the elbow (the loss of the elbow joint adds greatly to the disability)	
• the length of any stump suitable for use with a prosthesis	
• severity of any phantom pains	
Additional comment about appropriate level of ISV	
• An ISV of 70 to 85 will be appropriate if—	
(a) both upper limbs are amputated at the shoulder; or	

- (b) 1 arm is amputated at the shoulder, and there is a loss of function in the other arm, causing whole person impairment of 60%.
- An ISV of 65 to 80 will be appropriate if—
 - (a) both upper limbs are amputated through the elbow or above the elbow but below the shoulder; or
 - (b) 1 arm is amputated through the elbow or above the elbow but below the shoulder, and there is a loss of function in the other arm, causing whole person impairment of 57%.
- An ISV of 55 to 75 will be appropriate if—
 - (a) both upper limbs are amputated below the elbow; or
 - (b) 1 arm is amputated below the elbow, and there is a loss of function in the other arm, causing whole person impairment of 54%.

100 Loss of 1 upper limb

Examples of factors affecting ISV assessment

	Additional comment about appropriate level of ISV for item 100.3	
100.3	An upper limb amputation below the elbow	35 to 60
	• An ISV at or near the top of the range will be appropriate if there is a short stump because a short stump may create difficulties in the use of a prosthesis.	
	• An ISV at or near the bottom of the range will generally be appropriate if there is an amputation through the elbow.	
	Additional comment about appropriate level of ISV for item 100.2	
100.2	An upper limb amputation through the elbow or above the elbow but below the shoulder	40 to 65
100.1	An upper limb amputation at the shoulder	50 to 65
	 extent of any disability in the other arm 	
	• severity of any phantom pains	
	• the length of any stump suitable for use with a prosthesis	
	 whether the amputation was of the dominant arm 	
	• whether the amputation is above or below the elbow (the loss of the elbow joint adds greatly to the disability)	

	a ISV at or near the top of the age will be appropriate if there is
an	amputation through the forearm
	th residual severe pain in the imp and phantom pains.

Division 5 Elbow injuries

Comment about appropriate level of ISV for items 101 to 104	
An ISV at or near the top of the	
range will generally only be	
appropriate if the injury is to the	
elbow of the dominant upper limb.	

101 Extreme elbow injury

Comment	26 to 50
The injury will involve an extremely severe elbow injury, falling short of amputation, leaving little effective use of the elbow joint.	
Examples of the injury	
• whole person impairment for the injury of between 24% and 42%	
a complex elbow fracture, or dislocation, with secondary complications	
• joint disruption, with poor outcome after surgery	

Schedule 4

1	1		
	•	degloving	
	•	permanent nerve palsies	
	•	an injury causing severe limitation of elbow movement with the joint constrained in a non-functional position	

102 Serious elbow injury

Comment	13 to 25
The injury will involve significant disability and require major surgery.	
Examples of the injury	
a serious fracture with secondary arthritis	
a crush injury	
 nerve palsies from which the injured person will partially recover 	
• permanent, poor restriction of range of motion with the elbow constrained in a satisfactory functional position	
Additional comment about appropriate level of ISV	
An ISV at or near the top of the range will be appropriate if there is whole person impairment for the injury of 23% and the injury is to the elbow of the dominant upper limb.	

103 Moderate elbow injury

Comment	6 to 12
The injury will cause moderate long-term disability but does not require protracted surgery.	
Examples of the injury	
• soft tissue disruption, for example, a ligament or tendon tear	
 a fracture, from which the injured person has made a reasonable recovery, requiring open reduction and internal fixation 	
 nerve palsies from which the injured person has made a good recovery 	
Additional comment about appropriate level of ISV	
• An ISV at or near the bottom of the range will be appropriate if there is whole person impairment for the injury of 5%.	
• An ISV at or near the top of the range will be appropriate if there is a moderately severe injury to the elbow of the dominant upper limb—	
(a) requiring prolonged treatment; and	
(b) causing whole person impairment of 10%.	

104 Minor elbow injury

Comment The injury will cause no permanent damage and no permanent impairment of function. Examples of the injury a fracture with an uncomplicated recovery a soft tissue injury with pain, minor tennis elbow syndrome or lacerations

Division 6 Wrist injuries

Comment about appropriate level of ISV for items 105 to 108	
An ISV at or near the top of the range will generally only be appropriate if the injury is to the wrist of the dominant upper limb.	

105 Extreme wrist injury

Comment	25 to 40
The injury will involve severe fractures, or a dislocation, causing a high level of permanent impairment.	
Examples of the injury	

- a severe fracture or dislocation with secondary joint complications
- joint disruption with poor outcome after surgery
- degloving
- permanent nerve palsies

Additional comment about appropriate level of ISV

An ISV at or near the top of the range will be appropriate if there is whole person impairment for the injury of 36% and the injury is to the wrist of the dominant upper limb.

106 Serious wrist injury

Examples of the injury	16 to 24
 an injury causing significant permanent loss of wrist function, for example, severe problems with gripping or pushing objects, but with some useful movement remaining non-union of a carpal fracture severe carpal instability 	
severe carpar mistability	
Additional comment about appropriate level of ISV	
An ISV at or near the top of the range will be appropriate if there is whole person impairment for the injury of 20% and the injury is to the wrist of the dominant upper limb.	

107 Moderate wrist injury

Examples of the injury

6 to 15

- a wrist injury that is not serious and causes some permanent disability, for example, some persisting pain and stiffness
- persisting radio-ulnar instability
- recurrent tendon subluxation or entrapment

Additional comment about appropriate level of ISV

- An ISV at or near the bottom of the range will be appropriate if there is whole person impairment for the injury of 6%.
- An ISV at or near the top of the range will be appropriate if there is whole person impairment for the injury of 12%.

108 Minor wrist injury

Examples of the injury

0 to 5

- a fracture from which the injured person almost fully recovers
- a soft tissue injury, for example, severe bruising
- continued pain following carpal tunnel release

Division 7 Hand injuries

General comment for items 109 to 120

Hands are cosmetically and functionally the most important part of the upper limbs.

Comment about appropriate level of ISV for items 109 to 120

- The appropriate ISV for loss of a hand is only a little less than the appropriate ISV for the loss of the relevant arm.
- An ISV at or near the top of the range will generally be appropriate if the injury is to the dominant hand.

109 Total or effective loss of both hands

Example of the injury 51 to 75

a serious injury causing extensive damage to both hands making them little more than useless

Examples of factors affecting ISV assessment

- the level of residual capacity left in either hand
- severity of any phantom pains if there has been an amputation or amputations

Additional comment about appropriate level of ISV

- An ISV at or near the bottom of the range will be appropriate if both hands remain attached to the forearms and are of some cosmetic importance.
- An ISV at or near the top of the range will be appropriate if both hands are amputated through the wrist.

110 Serious injury to both hands

Comment	40 to 50
The injury will involve significant loss of function in both hands, for example, loss of 50% or more of the use of each hand.	

111 Total or effective loss of 1 hand

Examples of the injury	35 to 60
 a crushed hand that has been surgically amputated 	
 traumatic amputation of all fingers and most of the palm 	
Example of factor affecting ISV assessment	
severity of any phantom pain if there has been an amputation	
Additional comment about appropriate level of ISV	

- An ISV at or near the bottom of the range will be appropriate if there has been an amputation of the fingers at the metacarpophalangeal joints, but the thumb remains, and there is whole person impairment for the injury of 32%.
- An ISV at or near the top of the range will be appropriate if—
 - (a) there has been amputation of the dominant hand at the wrist; and
 - (b) there is residual severe pain in the stump and ongoing complications, for example, chronic regional pain syndrome or neuroma formation.

112 Amputation of the thumb or part of the thumb

assessment

• the level of amputation, for example, at carpo metacarpal (CMC) joint, through the distal third of the thumb metacarpal, at the metacarponhalangeal

Examples of factors affecting ISV

at the metacarpophalangeal (MCP) joint or thumb interphalangeal (IP) joint

- whether the injury is to the dominant hand
- the extent of any damage to the fingers

15 to 28

	itional comment about copriate level of ISV
	An ISV at or near the bottom of the range will be appropriate if—
	(a) there has been an amputation through the interphalangeal joint of the thumb; and
	(b) there is whole person impairment for the injury of 11%.
•	An ISV at or near the middle of the range will be appropriate if there has been an amputation through the proximal phalanx.
•	An ISV at or near the top of the range will be appropriate if—
	(a) there has been an amputation at the base of the thumb at the carpometacarpal (CMC) joint level of the dominant hand; and
	(b) there are ongoing debilitating complications.

113 Amputation of index, middle and ring fingers, or any 2 of them

Comment	15 to 30
The amputation will cause complete loss or nearly complete loss of 2 or all of the following fingers of the hand—	

• index finger	
muck imger	
middle finger	
• ring finger.	
Example of factor affecting ISV assessment	
the level of the amputation, for example, whether the hand has been made to be of very little use and any remaining grip is very weak	
Additional comment about appropriate level of ISV	
• An ISV at or near the bottom of the range will be appropriate if 2 fingers, whether index, middle or ring fingers, are amputated at the level of the proximal interphalangeal joints.	
• An ISV at or near the middle of the range will be appropriate if there is whole person impairment for the injury of 19%.	
• An ISV at or near the top of the range will be appropriate if—	
(a) the index, middle and ring fingers are amputated at the level of the metacarpophalangeal joint (MCP joint) or there is whole person impairment for the injury of at least 27%; and	
(b) the injury is to the dominant hand.	

114 Amputation of individual fingers

Examples of factors affecting ISV assessment	5 to 20
• whether the amputation was of the index or middle finger	
• the level of the amputation	
• any damage to other fingers short of amputation	
Additional comment about appropriate level of ISV	
• An ISV at or near the bottom of the range will be appropriate if—	
(a) there has been an amputation at the level of the distal interphalangeal joint of the little or ring finger; or	
(b) there is whole person impairment for the injury of 3%.	
• An ISV of not more than 11 will be appropriate if—	
(a) there has been an amputation of the index or middle finger at the proximal interphalangeal joint (PIP joint); or	
(b) there is whole person impairment for the injury of 8%.	

• An ISV at or near the top of the range will be appropriate if there is complete loss of the index or middle finger of the dominant hand, and serious impairment of the remaining fingers causing whole person impairment of at least 15%.

115 Amputation of thumb and all fingers

Comment	
As the injury will cause effective loss of the hand, see item 111.	

116 Any other injury to 1 or more of the fingers or the thumb

	Comment about appropriate level of ISV for items 116.1 to 116.4	
	An ISV of not more than 5 will be appropriate if substantial function of the hand remains.	
	Examples of factors affecting ISV	
	 whether the injury is to the thumb, or index or middle finger 	
	• any damage to other fingers	
	• whether the injury is to the dominant hand	
116.1	Extreme injury to 1 or more of the fingers or the thumb	16 to 25
	Example of the injury	

	 total loss of function of 1 or more of the fingers, with the joints ankylosed in non-functional positions Additional comment about appropriate level of ISV An ISV at or near the bottom of the range will be appropriate if there is whole person impairment for the injury of 14%. An ISV at or near the top of the range will be appropriate if there is an injury to the thumb of the dominant hand causing total loss of function of the thumb. 	
116.2	 Serious injury to 1 or more of the fingers or the thumb Examples of the injury a severe crush injury causing ankylosis of the fingers a bursting wound, or an injury causing severe finger damage, causing residual scarring and dysfunction an injury leaving a digit that interferes with the remaining function of the hand division of 1 or more of the long flexor tendons of the finger, with unsuccessful repair 	11 to 15
116.3	Moderate injury to 1 or more of the fingers or the thumb Comment	6 to 10

		i e
	There will be permanent discomfort, pain or sensitive scarring	
	Examples of the injury	
	moderate injury to the thumb or index finger causing loss of movement or dexterity	
	• a crush injury causing multiple fractures of 2 or more fingers	
	division of 1 or more of the long flexor tendons of the finger, with moderately successful repair	
	Additional comment about appropriate level of ISV	
	An ISV at or near the top of the range will be appropriate if there is whole person impairment for the injury of 8% and the injury is to the dominant hand.	
116.4	Minor injury to 1 or more of the fingers or the thumb	0 to 5
	Example of the injury	
	an uncomplicated fracture or soft tissue injury that has healed with minimal residual symptoms	
	Additional comment about appropriate level of ISV	
	• An ISV at or near the bottom of the range will be appropriate if there is a straightforward fracture of 1 or more of the fingers, with complete resolution within a short time.	

- An ISV at or near the top of the range will be appropriate if there has been—
 - (a) a fracture causing minor angular or rotational malunion of the thumb, or index or middle finger, of the dominant hand; or
 - (b) some adherence of a tendon following surgical repair, limiting full function of the digit.

117 Extreme hand injury

Comment

- 31 to 45
- The injury will involve a severe traumatic injury to the hand, which may include amputation of part of the hand, causing gross impairment of the hand.
- A hand injury causing whole person impairment for the injury of 35% will generally fall within this item.

Examples of the injury

- an injury reducing a hand's capacity to 50% or less
- an injury involving the amputation of several fingers that are rejoined to the hand leaving it clawed, clumsy and unsightly

an amputation of some fingers and part of the palm causing grossly reduced grip and dexterity and gross disfigurement Additional comment about appropriate level of ISV An ISV at or near the bottom of the range will be appropriate if the injured hand has some residual usefulness for performing activities of daily	
living. An ISV at or near the top of the range will be appropriate if the injured hand— (a) has little or no residual usefulness for performing activities of daily living; and (b) is the dominant hand.	

118 Serious hand injury

Examples of the injury	16 to 30
 a severe crush injury causi significantly impaired fund despite surgery 	
• serious permanent tendon damage	
Additional comment about appropriate level of ISV	

Schedule 4

An ISV at or near the top of the range will be appropriate if there is whole person impairment for the injury of 20%.	s
---	---

119 Moderate hand injury

Examples of the injury	6 to 15
 a crush injury, penetrating wound or deep laceration, requiring surgery 	
 moderately serious tendon damage 	
• a hand injury causing whole person impairment for the injury of between 5% and 12%	

120 Minor hand injury

Examples of the injury	0 to 5
a soft tissue injury, or an injury that does not require surgery, with nearly full recovery of hand function	

Division 8

Upper limb injuries, other than injuries mentioned in divisions 3 to 7

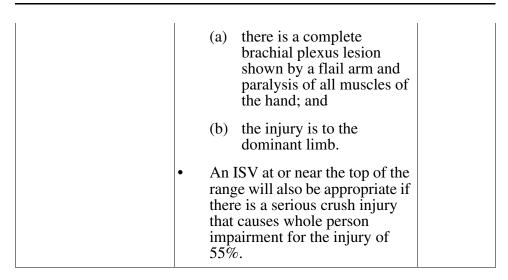
Comment about appropriate level of ISV for items 121 to 124	
---	--

An ISV at or near the top of the range will generally only be appropriate if the injury is to the	
appropriate if the injury is to the dominant upper limb.	

121 Extreme upper limb injury, other than an injury mentioned in divisions 3 to 7

Comment	36 to 65
The injury will involve an extremely serious upper limb injury, falling short of amputation, leaving the injured person little better off than if the whole arm had been lost.	
Examples of the injury	
a serious brachial plexus injury affecting peripheral nerve function	
a non-union of a fracture, with peripheral nerve damage to the extent that an arm is nearly useless	
Additional comment about appropriate level of ISV	
• An ISV at or near the bottom of the range will be appropriate if there is whole person impairment for the injury of 31%.	
• An ISV at or near the top of the range will be appropriate if—	

Schedule 4



122 Serious upper limb injury, other than an injury mentioned in divisions 3 to 7

Examples of the injury	21 to 35
a serious fracture of the humerus, radius or ulna, or any combination of the humerus, radius and ulna, if there is significant permanent residual impairment of function	
 a brachial plexus injury requiring nerve grafts with partial recovery of shoulder and elbow function and normal hand function 	
Additional comment about appropriate level of ISV	
• An ISV at or near the bottom of the range will be appropriate if there is whole person impairment for the injury of 16%.	

• An ISV at or near the top of the range will be appropriate if there is an injury to the dominant limb causing whole person impairment of 30%.

123 Moderate upper limb injury, other than an injury mentioned in divisions 3 to 7

Ex	amples of the injury	6 to 20
	a fracture that causes impairment of associated soft tissues, including nerves and blood vessels	
•	a fracture with delayed union or infection	
	multiple fractures of the humerus, radius or ulna, or multiple fractures of any combination of the humerus, radius and ulna	
	lditional comment about	
ар	propriate level of ISV	
•	An ISV at or near the bottom of the range will be appropriate if there is whole person impairment for the injury of 6%	
	An ISV in the lower half of the range will be appropriate if there is a complicated fracture of the humerus, radius or ulna, or any combination of the humerus, radius and ulna—	
	(a) requiring open reduction and internal fixation; and	

Schedule 4

- (b) from which the injured person has recovered or is expected to recover.
- An ISV at or near the top of the range will be appropriate if there is a crush injury causing significant skin or muscle loss with permanent residual impairment.
- An ISV at or near the top of the range will also be appropriate if there is whole person impairment for the injury of 15%.

124 Minor upper limb injury, other than an injury mentioned in divisions 3 to 7

Example of the injury

0 to 5

an uncomplicated fracture of the humerus, radius or ulna, or any combination of the humerus, radius and ulna, from which the injured person has fully recovered within a short time

Additional comment about appropriate level of ISV

 An ISV at or near the bottom of the range will be appropriate if there are soft tissue injuries, lacerations, abrasions and contusions, from which the injured person will fully or almost fully recover.

	• An ISV at or near the top of the range will be appropriate if there is a brachial plexus injury from which the injured person has substantially recovered within a few weeks, leaving some minor functional impairment.	
--	---	--

Division 9 Pelvis or hip injuries

General comment for items 125 to 128	
The most serious injuries to the pelvis or hips can be as devastating as a leg amputation and will have similar ISVs.	
• However, the appropriate ISV for other injuries to the pelvis or hips will generally be no higher than about 20.	
Examples of factors affecting ISV assessment for items 125 to 128	
exceptionally severe specific sequelae will increase the level of ISV	
the availability of remedies, for example, a total hip replacement is an important factor in assessing an ISV	
• age	

125 Extreme pelvis or hip injury

Examples of the injury	46 to 65
• an extensive pelvis fracture	
 degloving 	
 permanent nerve palsies 	
Comment about appropriate level of ISV	
• An ISV at or near the bottom of the range will be appropriate if there is whole person impairment for the injury of 40%.	
 An ISV at or near the top of the range will be appropriate if the injured person is not able to mobilise without a wheelchair and is relatively young. 	

126 Serious pelvis or hip injury

Comment	26 to 45
There will be substantial residual disability, for example, severe last of bladder and bowel control, sex dysfunction, or deformity making the use of 2 canes or crutches routine.	ck kual
Examples of the injury	
 a fracture dislocation of the pelvis involving both ischia and pubic rami 	

- traumatic myositis ossificans with formation of ectopic bone around the hip
- a fracture of the acetabulum leading to degenerative changes and leg instability requiring an osteotomy, with the likelihood of future hip replacement surgery

Comment about appropriate level of ISV

An ISV at or near the bottom of the range will be appropriate for an injury causing whole person impairment for the injury of 20%.

127 Moderate pelvis or hip injury

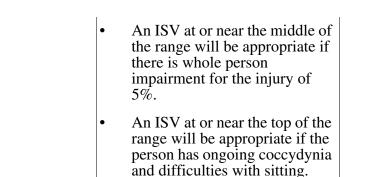
Examples of the injury a significant pelvis or hip injury, with no major permanent disability a hip fracture requiring a hip replacement a fracture of the sacrum extending into the sacro-iliac joint causing ongoing significant symptoms and whole person impairment of at least 10% Comment about appropriate level of ISV

Schedule 4

• An ISV at or near the bottom of the range will be appropriate if there is whole person impairment for the injury of 10%.	
• An ISV at or near the top of the range will be appropriate if there is a fracture requiring a hip replacement that is only partially successful, so that there is a clear risk of the need for revision surgery.	

128 Minor pelvis or hip injury

Examples of the injury	0 to 10
an uncomplicated fracture of 1 or more of the bones of the pelvis or hip that does not require surgery or cause permanent impairment	
• undisplaced coccygeal fractures	
undisplaced or healed pubic rami fractures	
an injury to the coccyx, requiring surgery that is successful	
Comment about appropriate level of ISV	
• An ISV at or near the bottom of the range will be appropriate if there is a soft tissue injury from which the injured person fully recovers.	



Division 10 Amputation of lower limbs

Subdivision 1 Amputation of both lower limbs

Examples of factors affecting ISV assessment for items 129 and 130 the level of each amputation severity of any phantom pain pain in the stumps extent of any ongoing symptoms

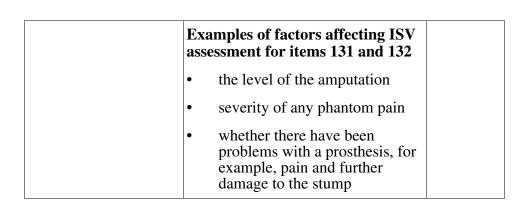
129 Loss of both lower limbs above or through the knee

Comment about appropriate level of ISV	55 to 70
An ISV at or near the top of the range will be appropriate if each amputation is near the hips so neither stump can be used with a prosthesis.	

130 Below the knee amputation of both lower limbs

Comment about appropriate level of ISV	50 to 65
• An ISV at or near the bottom of the range will be appropriate if there is whole person impairment for the injury of 48%.	
• An ISV at or near the top of the range will be appropriate if—	
(a) both legs are amputated just below the knees leaving little or no stumps for use with prostheses; and	
(b) there is poor quality skin cover; and	
(c) there is a chronic regional pain syndrome.	

Subdivision 2 Amputation of 1 lower limb



131 Above or through the knee amputation of 1 lower limb

Comment about appropriate level of ISV	35 to 50
• An ISV at or near the bottom of the range will be appropriate if the amputation is through or just above the knee.	
• An ISV at or near the top of the range will be appropriate if the amputation is near the hip and a prosthesis can not be used.	

132 Below the knee amputation of 1 lower limb

Comment about appropriate level of ISV	31 to 45
• An ISV at or near the bottom of the range will be appropriate in a straightforward case of a below-knee amputation with no complications.	
• An ISV at or near the top of the range will be appropriate if there is an amputation close to the knee joint, leaving little or no stump for use with a prosthesis.	

Division 11

Lower limb injuries, other than injuries mentioned in division 9 or 10 or divisions 12 to 15

133 Extreme lower limb injury, other than an injury mentioned in division 9 or 10 or divisions 12 to 15

Comment	31 to 55
These are the most severe injuries short of amputation, leaving the injured person little better off than if the whole leg had been lost.	
Examples of the injury	
• extensive degloving of the lower limb	
• an injury causing gross shortening of the lower limb	
• a fracture that has not united despite extensive bone grafting	
• serious neurovascular injury	
• a lower limb injury causing whole person impairment of 40%	

134 Serious lower limb injury, other than an injury mentioned in division 9 or 10 or divisions 12 to 15

Comment	21 to 30
• Removal of extensive muscle tissue and extensive scarring may have a significant enough impact to fall within this item.	

A m iniumu to muultimle isimte on
• An injury to multiple joints or
ligaments causing instability,
prolonged treatment and a long
period of non-weight-bearing
may have a significant enough
impact to fall within this item,
but generally only if those
results are combined.
Example of the injury

multiple complex fractures of the lower limb that are expected to take years to heal and cause serious deformity and serious limitation of mobility

Comment about appropriate level of ISV

- An ISV at or near the bottom of the range will be appropriate if there is whole person impairment for the injury of 16%.
- An ISV at or near the top of the range will be appropriate if there is whole person impairment for the injury of 25%.

135 Moderate lower limb injury, other than an injury mentioned in division 9 or 10 or divisions 12 to 15

Examples of the injury	11 to 20
a fracture causing impairment of associated soft tissues, including nerves and blood vessels	

a fracture with delayed union or infection	
• multiple fractures of the femur, tibia or fibula, or multiple fractures of any combination of the femur, tibia and fibula	
Examples of factors affecting ISV assessment	
• period of non-weight-bearing	
• presence or risk of degenerative change	
• imperfect union of a fracture	
muscle wasting	
• limited joint movement	
 unsightly scarring 	
 permanently increased vulnerability to future damage 	
Comment about appropriate level of ISV	
• An ISV at or near the bottom of the range will be appropriate if there is whole person impairment for the injury of 10%.	
• An ISV at or near the middle of the range will be appropriate if there is a deep vein thrombosis requiring treatment for life.	
• An ISV at or near the top of the range will be appropriate if there is whole person impairment for the injury of 15%.	

136 Minor lower limb injury, other than an injury mentioned in division 9 or 10 or divisions 12 to 15

Example of the injury	0 to 10
an uncomplicated fracture of the femur, tibia or fibula, from which the injured person has fully recovered	
Comment about appropriate level of ISV	
• An ISV at or near the bottom of the range will be appropriate if there is a deep vein thrombosis requiring treatment for less than 6 months, from which the injured person will fully recover.	
• An ISV at or near the bottom of the range will also be appropriate if—	
(a) there are soft tissue injuries, lacerations, cuts, bruising or contusions, from which the injured person will fully or almost fully recover; and	
(b) any residual disability will be minor.	
• An ISV at or near the top of the range will be appropriate if there is a deep vein thrombosis requiring treatment for at least 1 year.	
 An ISV at or near the top of the range will also be appropriate if the injured person is left with impaired mobility or a defective gait. 	

Schedule 4

• An ISV at or near the top of the range will also be appropriate if there is whole person impairment for the injury of 9%.

Division 12 Knee injuries

General comment for items 137 to 140

The availability of remedies, for example, a total knee replacement, is an important factor in assessing an ISV under this division.

137 Extreme knee injury

Example of the injury

25 to 40

a severe knee injury if there is a disruption of the joint, gross ligamentous damage, loss of function after unsuccessful surgery, lengthy treatment and considerable pain

Comment about appropriate level of ISV

• An ISV at or near the bottom of the range will be appropriate if there is whole person impairment for the injury of 20%.

 An ISV at or near the top of the range will be appropriate if a total knee replacement was needed and— (a) it is very likely that the knee replacement will need to be repeated; or 	
(b) there are ongoing severe symptoms, poor function and whole person impairment for the injury of more than 30%.	

138 Serious knee injury

Con	nment	11 to 24
The	injury may involve—	
(a)	ongoing pain, discomfort, limitation of movement, instability or deformity; and	
(b)	a risk, in the long-term, of degenerative changes caused by damage to the joint surfaces, muscular wasting or ligamentous or meniscal injury.	
Exa	mple of the injury	
joint pern	g fracture extending into the knee t, causing pain that is constant, nanent and limits movement or airs agility	
Con of IS	nment about appropriate level	

Schedule 4

An ISV at or near the middle of the range will be appropriate if there is a ligamentous injury, which required surgery and prolonged rehabilitation, causing whole person impairment of 15% and functional limitation.

139 Moderate knee injury

Examples of the injury a dislocation or torn cartilage or meniscus causing ongoing minor instability, wasting and weakness Comment about appropriate level of ISV An ISV at or near the top of the range will be appropriate if there is whole person impairment for the injury of 8%.

140 Minor knee injury

Exar	nples of the injury	0 to 5
	a partial cartilage, meniscal or ligamentous tear	
•	a laceration	
•	a twisting or bruising injury	

Division 13 Ankle injuries

Comment about appropriate level of ISV for items 141 to 144

The appropriate ISV for the vast majority of ankle injuries is 1 or 2.

141 Extreme ankle injury

Examples of the injury

21 to 35

- a transmalleolar fracture of the ankle with extensive soft tissue damage causing 1 or more of the following—
 - (a) severe deformity with varus or valgus malalignment;
 - (b) a risk that any future injury to the relevant leg may lead to a below-knee amputation of the leg;
 - (c) marked reduction in walking ability with constant dependence on walking aids;
 - (d) inability to place the relevant foot for even load-bearing distribution.
- an ankylosed ankle in a severely misaligned position with severe ongoing pain and other debilitating complications

• whole person impairment for the injury of more than 20%

Examples of factors affecting ISV assessment

- a failed arthrodesis
- regular disturbance of sleep
- need for an orthosis for load bearing and walking

142 Serious ankle injury

Example of the injury

11 to 20

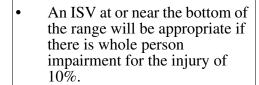
an injury requiring a long period of treatment, a long time in plaster or insertion of pins and plates, if—

- (a) there is permanent significant ankle instability; or
- (b) the ability to walk is severely limited on a permanent basis

Examples of factors affecting ISV assessment

- unsightly scarring
- the significance of any malunion
- a requirement for modified footwear
- whether, and to what degree, there is swelling following activity

Additional comment about appropriate level of ISV



 An ISV at or near the top of the range will be appropriate if a major tendon controlling foot or ankle movement is severed.

143 Moderate ankle injury

Examples of the injury

6 to 10

a fracture, ligamentous tear or similar injury causing moderate disability, for example—

- difficulty in walking on uneven ground
- awkwardness on stairs
- irritation from metal plates
- residual scarring

Additional comment about appropriate level of ISV

An ISV at or near the bottom of the range will be appropriate if there is whole person impairment for the injury of 6%.

144 Minor ankle injury

	Examples	of the	injury
--	----------	--------	--------

0 to 5

a sprain, ligamentous or soft tissue injury or minor or undisplaced fracture

Examples of factors affecting ISV assessment

- whether the injured person has fully recovered from the injury, and if not, whether there is any tendency for the ankle to give way
- whether there is scarring, aching or discomfort

Division 14 Foot injuries

Subdivision 1 Amputations

145 Amputation of both feet

Examples of factors affecting ISV assessment

- 32 to 65
- severity of any phantom pain
- pain in the stumps
- extent of any ongoing symptoms

Comment about appropriate level of ISV

 An ISV at or near the bottom of the range will be appropriate if there are amputations of both feet at the forefoot (transmetatarsal level amputations).

- An ISV of about 40 will be appropriate if there are amputations of both feet at the mid foot (tarsometatarsal level or Lisfranc amputations).
- An ISV at or near the top of the range will be appropriate if each amputation is at the level of the ankle (Syme's amputation) and the stumps can not be used with prostheses.

146 Amputation of 1 foot

Examples of factors affecting ISV assessment

20 to 35

- severity of any phantom pain
- pain in the stump
- extent of any ongoing symptoms

Comment about appropriate level of ISV

- An ISV at or near the bottom of the range will be appropriate if the amputation is at the forefoot (transmetatarsal level amputation).
- An ISV of about 26 will be appropriate if the amputation is at the mid foot (tarsometatarsal level or Lisfranc amputation).

Schedule 4

• An ISV at or near the top of the range will be appropriate if the amputation is at the level of the ankle (Syme's amputation) and the stump can not be used with a prosthesis.	
--	--

Subdivision 2 Other foot injuries

147 Extreme foot injury that is not an amputation

Comment	13 to 25
There will be permanent and severe pain or very serious permanent disability.	
Example of the injury	
an unusually severe foot injury causing whole person impairment of 15% or more, for example, a heel fusion or loss of the tibia-calcaneum angle	
Comment about appropriate level of ISV	
An ISV at or near the top of the range will be appropriate if there is subtalar fibrous ankylosis in a severely malaligned position, ongoing pain and whole person impairment for the injury of 24%.	

148 Serious foot injury

Examples of the injury	9 to 12	
------------------------	---------	--

• a severe midfoot deformity causing whole person impairment of 8%	
• a lower level loss of the tibia-calcaneum angle	

149 Moderate foot injury

Example of the injury	4 to 8
a displaced metatarsal fracture causing permanent deformity, with ongoing symptoms of minor severity, for example, a limp that does not prevent the injured person engaging in most daily activities	

150 Minor foot injury

Examples of the injury	0 to 3
a simple metatarsal fracture, ruptured ligament, puncture wound or similar injury	
Comment about appropriate level of ISV	
An ISV of 2 or less will be appropriate if there is a straightforward foot injury, for example, a fracture, laceration or contusions, from which the injured person will fully recover.	

Division 15 Toe injuries

151 Extreme toe injury

	Examples of factors affecting ISV assessment for items 151.1 to 151.3	
	 whether the amputation was traumatic or surgical 	
	• extent of the loss of the forefoot	
	• residual effects on mobility	
151.1	Amputation of all toes	8 to 20
	Comment about appropriate level of ISV	
	• An ISV at or near the middle of the range will be appropriate if the amputation is through the metatarsophalangeal joints (MTP joints) of all toes.	
	• An ISV at or near the top of the range will be appropriate if there is complete amputation of all toes and amputation of a substantial part of the forefoot.	
151.2	Amputation of the great toe	6 to 12
	Example of factor affecting ISV assessment for item 151.2	
	the level at which the amputation happens or any ongoing symptoms	
	Comment about appropriate level of ISV	

	An ISV at or near the top of the range will be appropriate if there is complete loss of the great toe and ball of the foot caused by an amputation through the first metatarsal bone.
151.3	Amputation of individual lesser toes 3 to 5
	Example of factor affecting ISV assessment for item 151.3
	the level at which the amputation happens or any ongoing symptoms
	Comment about appropriate level of ISV
	An ISV at or near the bottom of the range will be appropriate if there is an amputation of 1 lesser toe and—
	(a) there is no ongoing pain; and
	(b) there is little or no loss of function of the foot; and
	(c) the cosmetic effect of the amputation is minor.
	An ISV at or near the top of the range will be appropriate if there is complete amputation of all lesser toes and part of the forefoot.

152 Serious toe injury

Comment	8 to 12
The injury will cause serious and permanent disability.	

Schedule 4

Examples of the injury	
• a severe crush injury causing ankylosis of the toes	
 a bursting wound, or an injury causing severe toe damage, with significant symptoms 	

153 Moderate toe injury

Comment	4 to 7
There will be permanent discomfort, pain or sensitive scarring.	
Examples of the injury	
a moderate injury to the great toe	
• a crush injury causing multiple fractures of 2 or more toes	
Comment about appropriate level of ISV	
An ISV at or near the top of the range will be appropriate if there has been more than 1 unsuccessful operation, or there are persisting stabbing pains, impaired gait or similar effects.	

154 Minor toe injury

Examples of the injury	0 to 3
a relatively straightforward fracture or soft tissue injury	

Comment about appropriate level of ISV

An ISV of 1 will be appropriate if there is a straightforward fracture of 1 or more toes with complete resolution within a short time.

Division 16 Limb disorders

General comment

The ISV for a limb disorder must be assessed having regard to the item of this schedule that—

- (a) relates to the part of the body affected by the disorder; and
- (b) is for an injury that has a similar level of adverse impact to the disorder.

Examples of a limb disorder

- tenosynovitis (inflammation of synovial sheaths of tendons usually resolving with rest over a short period and sometimes leading to ongoing symptoms of loss of grip and dexterity)
- peripheral nerve injury (the constriction of the motor or sensory nerves or thickening of surrounding tissue, for example, carpal tunnel syndrome or sciatica)

 epicondylitis (inflammation around the elbow joint, for example, medially (golfer's elbow) or laterally (tennis elbow)) vascular disorders, for example, deep vein thrombosis 	
Examples of factors affecting ISV assessment	
• whether the disorder is bilateral or one sided	
• the level of pain, swelling, tenderness or crepitus or other symptoms	
• the capacity to avoid a recurrence of symptoms	
 the ability to engage in daily activities 	
• the availability and likely benefit of surgery	
• whether the disorder is to a dominant or non-dominant limb	

Part 7 Scarring to parts of the body other than the face

General comment This part applies to external appearance and physical condition of the skin only, and includes scarring to the scalp, trunk and limbs.

• Facial scarring must be assessed under part 3, division 2.	
 This part does not apply to adhesions, or scarring, of internal organs. 	
 This part will usually apply to an injury involving skeletal damage only if the skeletal damage is minor. 	
• Many of the physical injuries mentioned in this schedule involve some scarring from the initial injury and subsequent surgery, including skin grafting, to repair the injury and this has been taken into account in fixing the range of ISVs for the injuries.	
Example—	
The ISV range for an injury causing a closed fracture of a limb takes into account the potential need for open reduction and internal fixation of the fracture and the resulting surgical wound and scar.	
Examples of factors affecting ISV assessment for items 155.1 to 155.4	
 location of a scar 	
• age	
adverse psychological reaction	
 likelihood of a scar fading or becoming less noticeable over time 	
	 assessed under part 3, division 2. This part does not apply to adhesions, or scarring, of internal organs. This part will usually apply to an injury involving skeletal damage only if the skeletal damage is minor. Many of the physical injuries mentioned in this schedule involve some scarring from the initial injury and subsequent surgery, including skin grafting, to repair the injury and this has been taken into account in fixing the range of ISVs for the injuries. Example— The ISV range for an injury causing a closed fracture of a limb takes into account the potential need for open reduction and internal fixation of the fracture and the resulting surgical wound and scar. Examples of factors affecting ISV assessment for items 155.1 to 155.4 location of a scar age adverse psychological reaction likelihood of a scar fading or becoming less noticeable over

155 Scarring to a part of the body other than the face

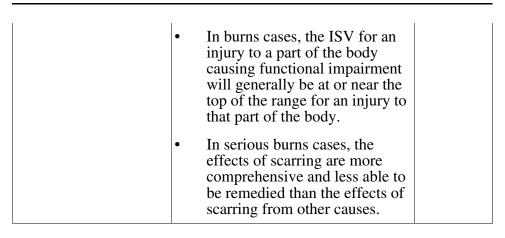
155.1	Extreme scarring to a part of the body other than the face	14 to 25
	Comment about appropriate level of ISV	
	• An ISV at or near the bottom of the range will be appropriate if there is—	
	(a) extensive scarring to 1 or more of the limbs and significant cosmetic disfigurement; and	
	(b) either—	
	(i) the need to keep the limb or limbs covered or wear special clothing; or	
	(ii) ongoing limitation in the ability to participate in activities because of cosmetic disfigurement or functional impairment.	
	• An ISV at or near the top of the range will be appropriate if there is gross permanent scarring over an extensive area or areas of the body, with ongoing pain and other symptoms.	
155.2	Serious scarring to a part of the body other than the face	9 to 13
	Comment	

ı		1 1
	There is serious scarring—	
	(a) requiring extensive medical treatment or surgery; and	
	(b) causing significant ongoing limitation in the ability to participate in activities because of cosmetic disfigurement or functional impairment.	
	Examples of the injury	
	 significant scarring over the upper and lower arm requiring skin grafting if— 	
	(a) there are post-operative complications requiring additional medical treatment for up to 18 months; and	
	(b) there is maximum medical improvement within 2 years after the scarring is caused.	
	 hypertrophic (keloid) scarring caused by a burn to the front of the neck, with an intermittent sensation of burning, itching or irritation. 	
155.3	Moderate scarring to a part of the body other than the face	4 to 8
	Examples of the injury	
	• several noticeable scars that are hypertrophic (keloid)	
	a significant linear scar in an area of cosmetic importance, for example, the front of the neck	

155.4	Minor scarring to a part of the body other than the face	0 to 3
	Examples of the injury	
	 scarring caused by a superficial burn that heals within a few weeks and causes some minor change of pigmentation in a noticeable area. 	
	a single noticeable scar, or several superficial scars, to 1 or both of the legs, arms or hands, with some minor cosmetic damage.	

Part 8 Burn injuries

General comment
• The ISV for a burn injury must be assessed having regard to the item of this schedule that—
(a) relates to the part of the body affected by the burn injury; and
(b) is for an injury that has a similar level of adverse impact to the burn injury.
Burns to the face must be assessed under part 3, division 2.



Part 9 Injuries affecting hair

156 Extreme injury affecting head hair

Example of the injury	11 to 15
total permanent loss of head hair	

157 Serious injury affecting head hair

Example of the injury	4 to 10
damage to head hair, caused by, for example, defective waving or tinting, if—	
(a) the physical effect of the damage is—	
(i) dermatitis; or	
(ii) tingling or burning of the scalp, causing dry, brittle hair that breaks off or falls out, or both; and	

Schedule 4

(b) the physical effect leads to depression, loss of confidence and inhibited social life

Comment about appropriate level of ISV

An ISV in the upper half of the range will be appropriate if—

- (a) thinning continues and prospects of regrowth are poor; or
- (b) there is a partial loss of areas of hair and regrowth is slow.

158 Moderate injury affecting head hair or loss of body hair

Examples of the injury	0 to 3
 hair that has been pulled out leaving bald patches 	
the same example applies as for item 157 but with fewer or only moderate symptoms	
Example of factor affecting ISV assessment	
length of time before regrowth	

Part 10 Dermatitis

159 Extreme dermatitis

Examples of the injury	11 to 20
------------------------	----------

	permanent dermatitis having a severe effect on employment and domestic capability, with some mental disorder	
--	---	--

160 Serious dermatitis

Example of the injury	8 to 10
dermatitis that—	
(a) lasts for years or indefinitely; and	
(b) involves cracking and soreness; and	
(c) affects employment and domestic capability; and	
(d) causes marked adverse psychological reaction	

161 Moderate dermatitis

Example of the injury	3 to 7
dermatitis lasting for a significant period, but settling with treatment or a change of personal conduct, or both	

162 Minor dermatitis

Examples of the injury	0 to 2
itching, skin irritation or a rash, alone or in combination, that resolves with treatment within a few months of the start of treatment	

Schedule 5 Matters relevant to PIRS assessment by medical expert

section 7(1)

Part 1 Explanation of the PIRS

1 PIRS rates permanent impairment caused by mental disorder

The PIRS set out in schedule 6 rates permanent impairment caused by a mental disorder.

Note—

PIRS ratings are referred to in schedule 4, part 2. A PIRS rating is capable of being accepted by a court under schedule 3, section 6 only if it is—

- (a) assessed by a medical expert as required under this schedule and schedule 6; and
- (b) provided to the court in a PIRS report as required under section 12.

2 Areas of functional impairment

- (1) The PIRS consists of 6 scales, each of which rates permanent impairment in an area of function.
- (2) Each scale has 5 classes of impairment, ranging from little or no impairment to total impairment.

Part 2 Assessment of PIRS rating

3 Medical expert must comply with requirements

(1) A medical expert must comply with this schedule and schedule 6 in assessing a PIRS rating for a mental disorder of an injured person.

4 How to assess a PIRS rating

(1) To assess a PIRS rating for a mental disorder of an injured person, a medical expert must follow the steps set out in this section.

Note—

Section 8 provides an example completed worksheet that could be used to assess a PIRS rating.

- (2) Step 1—for each area of functional impairment set out in the PIRS, the medical expert must—
 - (a) decide which level of impairment set out in the PIRS describes the level of impairment caused by the mental disorder of the injured person; and
 - (b) read off from the PIRS the class (for example, class 1) that corresponds to the level that has been decided.
- (3) In deciding which level to choose for an area of functional impairment, the medical expert—
 - (a) must have regard to—
 - (i) the examples of indicators of the level of impairment set out in the PIRS for the area to the extent they are relevant in a particular case; and
 - (ii) all factors the medical expert considers relevant to the injured person's level of impairment, including, for example, the injured person's age and pre-existing functional capacity for the area; and
 - (b) may have regard to the range of percentages of impairment set out in the PIRS for the area as a guide to the level of impairment.

Note—

The examples of impairment set out in the PIRS assume a full pre-existing functional capacity for the area which may not be appropriate in a particular case.

- (4) Step 2—the medical expert must list the class number of the 6 classes read off under step 1 in ascending order.
- (5) Step 3—the medical expert must work out the median of the class numbers (the *median class score*) under section 6.
- (6) Step 4—the medical expert must work out the total of the class numbers (the *total class score*) by adding together all of the class numbers.
- (7) Step 5—from the conversion table in section 7, the medical expert must read off the percentage impairment that corresponds to the particular median class score when found in conjunction with the particular total class score.
- (8) Subject to section 5, the percentage impairment is the PIRS rating assessed by the medical expert for the mental disorder of the injured person.

5 Assessment if pre-existing mental disorder

- (1) If an injured person has a pre-existing mental disorder, a medical expert must—
 - (a) work out a percentage impairment for the pre-existing mental disorder at the time immediately before the injury using the steps set out in section 4 (the *pre-injury rating*); and
 - (b) work out a percentage impairment for the current mental disorder using the steps set out in section 4 (the *post-injury rating*); and
 - (c) subtract the pre-injury rating from the post-injury rating.
- (2) The remaining percentage impairment is the PIRS rating assessed by the medical expert for the mental disorder of the injured person.

Editor's note—

See also section 11 (Pre-existing mental disorder).

6 How to work out a median class score

- (1) A median class score is the number that would fall at the middle point between the third class number and the fourth class number if all the class numbers are listed in ascending order.
- (2) If the median class score under subsection (1) is not a whole number, the median class score must be rounded up to the nearest whole number.

7 Conversion table

This section sets out the conversion table for use under section 4.

	1	2	3	4	5
	1		3	4	<u> </u>
6	0%				
7	0%				
8	1%				
9	1%	4%			
10	2%	5%			
11	2%	5%			
12	2%	6%			
13	3%	7%	11%		
14	3%	7%	13%		
15		8%	15%		
16		9%	17%		
17		9%	19%	31%	
18		10%	22%	34%	
19			24%	37%	

Total class score

	1	2	3	4	5
20			26%	41%	
21			28%	44%	61%
22			30%	47%	65%
23				50%	70%
24				54%	74%
25				57%	78%
26				60%	83%
27					87%
28					91%
29					96%
30					100%

8 Example worksheet

This section sets out an example of a completed worksheet that could be used to assess a PIRS rating for a mental disorder.

Area of functional impairment		Class				
1	Self - care and personal hygiene	1				
2	Social and recreational activities		2			
3	Travel			3		
4	Social functioning					5
5	Concentration, persistence and pace					5

6 Adaptation					5
List of class numbers in 1 ascending order:	2	3	5	5	5
Median class score (using section 6):					4
Total class score:					21
Percentage impairment (using conversion table in section 7):				44%	
PIRS rating (if no pre-existing mental disorder):				44%	

Part 3 Particular cases

9 Refusal of treatment

- (1) This section applies if an injured person refuses treatment that could lead to a significant improvement in the level of permanent impairment caused by a mental disorder of the injured person.
- (2) Despite the injured person's refusal of treatment, a medical expert may assess a PIRS rating for the mental disorder of the injured person.
- (3) The refusal of treatment must not affect the medical expert's assessment of the PIRS rating.
- (4) The medical expert must note the refusal of treatment in the PIRS report and state in the report the likely effect of treatment and any reasons known to the medical expert for the refusal of treatment.
- (5) Subsection (6) applies if a PIRS report given to a court states that the injured person refuses treatment that could lead to a significant improvement in the level of permanent impairment caused by the mental disorder of the injured person.
- (6) The court may, in assessing the ISV for an injury or multiple injuries of the injured person, take into account the refusal of treatment and the matters stated in the PIRS report under subsection (4).

(7) In this section—

PIRS report means a report under section 12.

10 Cognitive impairment

If a medical expert assessing a PIRS rating for a mental disorder of an injured person suspects the injured person has a cognitive impairment, the medical expert must take into account the following factors—

- (a) the relevant medical history of the injured person;
- (b) any medical treatment, and progress towards rehabilitation, for the cognitive impairment;
- (c) any results of radiological scans, including CT and MRI scans, electroencephalograms and psychometric tests made available to the medical expert.

11 Pre-existing mental disorder

If a medical expert assessing a PIRS rating for a mental disorder of an injured person considers the injured person had a pre-existing mental disorder, the medical expert must—

- (a) make appropriate enquiry into the pre-existing mental disorder; and
- (b) consider any psychiatric or psychological reports made available to the medical expert.

Part 4 Report of PIRS rating

12 Court to be given PIRS report

- (1) This section applies if a party to a proceeding wants a court to accept a PIRS rating assessed by a medical expert for a mental disorder of an injured person.
- (2) The party must give the court a written report from the medical expert stating the following matters—

- (a) the mental disorder diagnosed by the medical expert;
- (b) the PIRS rating assessed by the medical expert for the mental disorder of the injured person;
- (c) how the PIRS rating is assessed, including—
 - (i) for each area of functional impairment set out in the PIRS—
 - (A) the relevant clinical findings; and
 - (B) the level of impairment set out in the PIRS that the medical expert decided described the level of impairment caused by the mental disorder of the injured person; and
 - (C) the class set out in the PIRS that corresponds to the level that was decided; and
 - (ii) the median class score and total class score worked out under section 4; and
 - (iii) if the injured person had a pre-existing mental disorder, the information mentioned in subparagraphs (i) and (ii) in relation to the pre-injury rating and the post-injury rating as defined under section 5;
- (d) details of any cognitive impairment of the injured person.

Schedule 6 Psychiatric impairment rating scale

section 7(1)

Area of functional impairment: self-care and personal hygiene

Class	Level of impairment	Examples of indicators of level of impairment Note— These examples must be had regard to under schedule 5, section 4(3)(a)(i).	Percentage impairment ranges Note— These ranges may be had regard to under schedule 5, section 4(3)(b).
Class 1	Little or no impairment		0 to 3%
Class 2	Mild impairment		4 to 10%
		 can live independently looks after himself or herself adequately, although may look unkempt occasionally sometimes misses a meal or relies on takeaway food 	
Class 3	Moderate impairment		11 to 30%
		 can not live independently without regular support needs prompting to shower daily and wear clean clothes 	

		 does not prepare own meals frequently misses meals if living independently, a family member or community nurse visits, or needs to visit, 2 to 3 times a week to ensure a minimum level of hygiene 	
		and nutrition	
Class 4	Severe impairment		31 to 60%
		 needs supervised residential care 	
		if unsupervised, may accidentally or deliberately hurt himself or herself	
Class 5	Totally impaired		more than 60%
		 needs assistance with basic functions, for example, feeding or toileting 	

Area of functional impairment: social and recreational activities

Class	Level of impairment	Examples of indicators of level of impairment Note—	Percentage impairment ranges
		These examples must be had regard to under schedule 5, section 4(3)(a)(i).	Note— These ranges may be had regard to under schedule 5, section 4(3)(b).

Schedule 6

Class 1	Little or no impairment		0 to 3%
	P	regularly goes to cinemas, restaurants or other recreational venues	
		belongs to clubs or associations and is actively involved in them	
Class 2	Mild impairment		4 to 10%
		occasionally goes to social events without needing a support person, but does not become actively involved, for example, by dancing or cheering a team	
Class 3	Moderate impairment		11 to 30%
		 rarely goes to social events, and usually only when prompted by family or a friend 	
		• does not become involved in social events	
		• will not go out without a support person	
		remains quiet and withdrawn	
Class 4	Severe impairment		31 to 60%
		• never leaves own residence	
		tolerates the company of a family member or close friend	

		•	will go to a different room or garden when a person, other than a family member or close friend, comes to visit someone at own residence	
Class 5	Totally impaired			more than 60%
		•	can not tolerate living with anybody	
		•	extremely uncomfortable when visited by a close family member	

Area of functional impairment: travel

Class	Level of impairment	Examples of indicators of level of impairment Note—	Percentage impairment ranges
		These examples must be had regard to under schedule 5, section 4(3)(a)(i).	Note— These ranges may be had regard to under schedule 5, section 4(3)(b).
Class 1	Little or no impairment		0 to 3%
		can travel to new environments without supervision	
Class 2	Mild impairment		4 to 10%
		• can travel without a support person, but only in a familiar area, for example, to go to the local shops or visit a neighbour	

Class 3	Moderate impairment		11 to 30%
		 can not travel away from own residence without a support person 	
		 there may be problems resulting from excessive anxiety or cognitive impairment 	
Class 4	Severe impairment		31 to 60%
		 finds it extremely uncomfortable to leave own residence even with a trusted person 	
Class 5	Totally impaired		more than 60%
		 can not be left unsupervised, even at own residence 	
		 may require 2 or more persons to supervise him or her when travelling 	

Area of functional impairment: social functioning

Class	Level of impairment	Examples of indicators of level of impairment	Percentage impairment
		Note— These examples must be had regard	ranges Note—
		to under schedule 5, section 4(3)(a)(i).	These ranges may be had regard to under schedule 5, section 4(3)(b).

Class 1	Little or no impairment		0 to 3%
		 has no difficulty in forming and sustaining relationships, for example, with a spouse or close friend lasting years 	
Class 2	Mild impairment		4 to 10%
		 existing relationships are strained 	
		 tension and arguments between the injured person and a spouse or close family member 	
		• some friendships are lost	
Class 3	Moderate impairment		11 to 30%
		 established relationships are severely strained, as is shown by periods of separation or domestic violence 	
		• if the injured person has children, then a spouse, family members or community services are providing most of the care for the children	
Class 4	Severe impairment		31 to 60%
		 can not form or sustain long-term relationships 	

		•	pre-existing relationships, for example, with a spouse or close friend, have ended can not care for dependants, for example, child dependants (if any) or an elderly parent	
Class 5	Totally impaired			more than 60%
		•	can not function within society	
		•	lives away from populated areas	
		•	actively avoids social contact	

Area of functional impairment: concentration, persistence and pace

Class	Level of impairment	Examples of indicators of level of impairment Note—	Percentage impairment ranges
		These examples must be had regard to under schedule 5, section 4(3)(a)(i).	Note— These ranges may be had regard to under schedule 5, section 4(3)(b).
Class 1	Little or no impairment	 can complete vocational education and training or a university course within a 	0 to 3%
Class 2	Mild impairment	normal time frame	4 to 10%

		•	can undertake a basic or standard retraining course at a slower pace can focus on intellectually demanding tasks for up to 30 minutes, then may feel fatigued or develop headaches	
Class 3	Moderate impairment			11 to 30%
		•	can not read more than newspaper articles	
		•	finds it difficult to follow complex instructions, for example, operating manuals or building plans	
		•	can not make significant repairs to motor vehicle or type long documents	
		•	can not follow a pattern for making clothes or tapestry or knitting	
Class 4	Severe impairment			31 to 60%
		•	able only to read a few lines before losing concentration	
		•	has difficulty in following simple instructions	
		•	impaired concentration is obvious even during brief conversation	

		• can not live alone or needs regular assistance from family members or community services	
Class 5	Totally impaired		more than 60%
		 needs constant supervision and assistance within an institutional environment 	

Area of functional impairment: adaptation

Note-

This area of functional impairment deals with employability.

Class	Level of impairment	Examples of indicators of level of impairment Note— These examples must be had regard to under schedule 5, section 4(3)(a)(i).	Percentage impairment ranges Note— These ranges may be had regard to under schedule 5, section 4(3)(b).
Class 1	Little or no impairment	• can work full-time in the position in which the injured person worked immediately before the injury (the <i>pre-injury position</i>)	0 to 3%
		the injured person's duties at work and performance of the duties are consistent with the person's education and training	

				<u> </u>
		•	can cope with the normal demands of the job	
Class 2	Mild impairment			4 to 10%
		•	can work in the pre-injury position, but for no more than 20 hours a week, for example, because the injured person is no longer happy to work with particular persons	
		•	can work full-time in a different position where performance of the relevant duties requires the use of comparable skill and intellect to that required to perform the duties of the pre-injury position	
Class 3	Moderate impairment			11 to 30%
		•	can not work at all in the pre-injury position	
		•	only able to work less than 20 hours a week in a different position where performance of the relevant duties requires less skill or is otherwise less demanding, for example, less stressful	
Class 4	Severe impairment			31 to 60%
		•	can not work more than 1 or 2 days at a time	

	1			_
		•	works less than 20 hours a fortnight	
		•	the pace at which work is done is reduced	
		•	attendance at work is erratic	
Class 5	Totally impaired			more than 60%
		•	needs constant supervision and assistance within an institutional environment	

Schedule 7 General damages calculation provisions

section 8

Table (dates	Table 1—For an injury arising from 2 December 2002 to 30 June 2010 (dates inclusive)			
Item	Injury scale value	Base amount	Variable amount	
1	5 or less		Injury scale value x \$1,000	
2	10 or less but more than 5	\$5,000	(Injury scale value - 5) x \$1,200	
3	15 or less but more than 10	\$11,000	(Injury scale value - 10) x \$1,400	
4	20 or less but more than 15	\$18,000	(Injury scale value - 15) x \$1,600	
5	25 or less but more than 20	\$26,000	(Injury scale value - 20) x \$1,800	
6	30 or less but more than 25	\$35,000	(Injury scale value - 25) x \$2,000	
7	35 or less but more than 30	\$45,000	(Injury scale value - 30) x \$2,200	
8	40 or less but more than 35	\$56,000	(Injury scale value - 35) x \$2,400	
9	50 or less but more than 40	\$68,000	(Injury scale value - 40) x \$2,580	
10	60 or less but more than 50	\$93,800	(Injury scale value - 50) x \$2,760	
11	70 or less but more than 60	\$121,400	(Injury scale value - 60) x \$2,940	

	Table 1—For an injury arising from 2 December 2002 to 30 June 2010 (dates inclusive)			
Item	Injury scale value	Base amount	Variable amount	
12	80 or less but more than 70	\$150,800	(Injury scale value - 70) x \$3,120	
13	90 or less but more than 80	\$182,000	(Injury scale value - 80) x \$3,300	
14	100 or less but more than 90	\$215,000	(Injury scale value - 90) x \$3,500	

	Table 2—For an injury arising from 1 July 2010 to 30 June 2011 (dates inclusive)			
Item	Injury scale value	Base amount	Variable amount	
1	5 or less		Injury scale value x \$1,180	
2	10 or less but more than 5	\$5,900	(Injury scale value - 5) x \$1,410	
3	15 or less but more than 10	\$12,950	(Injury scale value - 10) x \$1,650	
4	20 or less but more than 15	\$21,200	(Injury scale value - 15) x \$1,880	
5	25 or less but more than 20	\$30,600	(Injury scale value - 20) x \$2,120	
6	30 or less but more than 25	\$41,200	(Injury scale value - 25) x \$2,360	
7	35 or less but more than 30	\$53,000	(Injury scale value - 30) x \$2,590	
8	40 or less but more than 35	\$65,950	(Injury scale value - 35) x \$2,830	
9	50 or less but more than 40	\$80,100	(Injury scale value - 40) x \$3,040	

	Table 2—For an injury arising from 1 July 2010 to 30 June 2011 (dates inclusive)			
Item	Injury scale value	Base amount	Variable amount	
10	60 or less but more than 50	\$110,500	(Injury scale value - 50) x \$3,250	
11	70 or less but more than 60	\$143,000	(Injury scale value - 60) x \$3,460	
12	80 or less but more than 70	\$177,600	(Injury scale value - 70) x \$3,680	
13	90 or less but more than 80	\$214,400	(Injury scale value - 80) x \$3,890	
14	100 or less but more than 90	\$253,300	(Injury scale value - 90) x \$4,120	

	Table 3—For an injury arising from 1 July 2011 to 30 June 2012 (dates inclusive)			
Item	Injury scale value	Base amount	Variable amount	
1	5 or less		Injury scale value x \$1,220	
2	10 or less but more than 5	\$6,100	(Injury scale value - 5) x \$1,450	
3	15 or less but more than 10	\$13,350	(Injury scale value - 10) x \$1,700	
4	20 or less but more than 15	\$21,850	(Injury scale value - 15) x \$1,940	
5	25 or less but more than 20	\$31,550	(Injury scale value - 20) x \$2,180	
6	30 or less but more than 25	\$42,250	(Injury scale value - 25) x \$2,430	
7	35 or less but more than 30	\$54,600	(Injury scale value - 30) x \$2,670	

	Table 3—For an injury arising from 1 July 2011 to 30 June 2012 (dates inclusive)			
Item	Injury scale value	Base amount	Variable amount	
8	40 or less but more than 35	\$67,950	(Injury scale value - 35) x \$2,920	
9	50 or less but more than 40	\$82,550	(Injury scale value - 40) x \$3,130	
10	60 or less but more than 50	\$113,850	(Injury scale value - 50) x \$3,350	
11	70 or less but more than 60	\$147,350	(Injury scale value - 60) x \$3,560	
12	80 or less but more than 70	\$182,950	(Injury scale value - 70) x \$3,790	
13	90 or less but more than 80	\$220,850	(Injury scale value - 80) x \$4,010	
14	100 or less but more than 90	\$260,950	(Injury scale value - 90) x \$4,240	

	Table 4—For an injury arising from 1 July 2012 to 30 June 2013 (dates inclusive)			
Item	Injury scale value	Base amount	Variable amount	
1	5 or less		Injury scale value x \$1,290	
2	10 or less but more than 5	\$6,450	(Injury scale value - 5) x \$1,530	
3	15 or less but more than 10	\$14,100	(Injury scale value - 10) x \$1,790	
4	20 or less but more than 15	\$23,050	(Injury scale value - 15) x \$2,050	
5	25 or less but more than 20	\$33,300	(Injury scale value - 20) x \$2,300	

	Table 4—For an injury arising from 1 July 2012 to 30 June 2013 (dates inclusive)			
Item	Injury scale value	Base amount	Variable amount	
6	30 or less but more than 25	\$44,800	(Injury scale value - 25) x \$2,560	
7	35 or less but more than 30	\$57,600	(Injury scale value - 30) x \$2,820	
8	40 or less but more than 35	\$71,700	(Injury scale value - 35) x \$3,080	
9	50 or less but more than 40	\$87,100	(Injury scale value - 40) x \$3,300	
10	60 or less but more than 50	\$120,100	(Injury scale value - 50) x \$3,530	
11	70 or less but more than 60	\$155,400	(Injury scale value - 60) x \$3,760	
12	80 or less but more than 70	\$193,000	(Injury scale value - 70) x \$4,000	
13	90 or less but more than 80	\$233,000	(Injury scale value - 80) x \$4,230	
14	100 or less but more than 90	\$275,300	(Injury scale value - 90) x \$4,470	

	Table 5—For an injury arising from 1 July 2013 to 30 June 2014 (dates inclusive)			
Item	Injury scale value	Base amount	Variable amount	
1	5 or less		Injury scale value x \$1,360	
2	10 or less but more than 5	\$6,800	(Injury scale value - 5) x \$1,610	
3	15 or less but more than 10	\$14,850	(Injury scale value - 10) x \$1,890	

Table inclus		g from 1 Jul	y 2013 to 30 June 2014 (dates
Item	Injury scale value	Base amount	Variable amount
4	20 or less but more than 15	\$24,300	(Injury scale value - 15) x \$2,160
5	25 or less but more than 20	\$35,100	(Injury scale value - 20) x \$2,420
6	30 or less but more than 25	\$47,200	(Injury scale value - 25) x \$2,700
7	35 or less but more than 30	\$60,700	(Injury scale value - 30) x \$2,970
8	40 or less but more than 35	\$75,550	(Injury scale value - 35) x \$3,250
9	50 or less but more than 40	\$91,800	(Injury scale value - 40) x \$3,480
10	60 or less but more than 50	\$126,600	(Injury scale value - 50) x \$3,720
11	70 or less but more than 60	\$163,800	(Injury scale value - 60) x \$3,960
12	80 or less but more than 70	\$203,400	(Injury scale value - 70) x \$4,220
13	90 or less but more than 80	\$245,600	(Injury scale value - 80) x \$4,460
14	100 or less but more than 90	\$290,200	(Injury scale value - 90) x \$4,710

Table 6—For an injury arising from 1 July 2014 to 30 June 2015 (dates inclusive)			
Item	Injury scale value	Base amount	Variable amount
1	5 or less	_	Injury scale value x \$1,410

	Table 6—For an injury arising from 1 July 2014 to 30 June 2015 (dates inclusive)			
Item	Injury scale value	Base amount	Variable amount	
2	10 or less but more than 5	\$7,050	(Injury scale value - 5) x \$1,670	
3	15 or less but more than 10	\$15,400	(Injury scale value - 10) x \$1,960	
4	20 or less but more than 15	\$25,200	(Injury scale value - 15) x \$2,240	
5	25 or less but more than 20	\$36,400	(Injury scale value - 20) x \$2,510	
6	30 or less but more than 25	\$48,950	(Injury scale value - 25) x \$2,800	
7	35 or less but more than 30	\$62,950	(Injury scale value - 30) x \$3,080	
8	40 or less but more than 35	\$78,350	(Injury scale value - 35) x \$3,370	
9	50 or less but more than 40	\$95,200	(Injury scale value - 40) x \$3,610	
10	60 or less but more than 50	\$131,300	(Injury scale value - 50) x \$3,860	
11	70 or less but more than 60	\$169,900	(Injury scale value - 60) x \$4,110	
12	80 or less but more than 70	\$211,000	(Injury scale value - 70) x \$4,380	
13	90 or less but more than 80	\$254,800	(Injury scale value - 80) x \$4,630	
14	100 or less but more than 90	\$301,100	(Injury scale value - 90) x \$4,890	

Table inclus	Table 7—For an injury arising from 1 July 2015 to 30 June 2017 (dates inclusive)			
Item	Injury scale value	Base amount	Variable amount	
1	5 or less		Injury scale value x \$1,440	
2	10 or less but more than 5	\$7,200	(Injury scale value - 5) x \$1,710	
3	15 or less but more than 10	\$15,750	(Injury scale value - 10) x \$2,010	
4	20 or less but more than 15	\$25,800	(Injury scale value - 15) x \$2,290	
5	25 or less but more than 20	\$37,250	(Injury scale value - 20) x \$2,570	
6	30 or less but more than 25	\$50,100	(Injury scale value - 25) x \$2,870	
7	35 or less but more than 30	\$64,450	(Injury scale value - 30) x \$3,160	
8	40 or less but more than 35	\$80,250	(Injury scale value - 35) x \$3,450	
9	50 or less but more than 40	\$97,500	(Injury scale value - 40) x \$3,700	
10	60 or less but more than 50	\$134,500	(Injury scale value - 50) x \$3,950	
11	70 or less but more than 60	\$174,000	(Injury scale value - 60) x \$4,210	
12	80 or less but more than 70	\$216,100	(Injury scale value - 70) x \$4,490	
13	90 or less but more than 80	\$261,000	(Injury scale value - 80) x \$4,740	
14	100 or less but more than 90	\$308,400	(Injury scale value - 90) x \$5,010	

	Table 8—For an injury arising from 1 July 2017 to 30 June 2018 (dates inclusive)			
Item	Injury scale value	Base amount	Variable amount	
1	5 or less		Injury scale value x \$1,480	
2	10 or less but more than 5	\$7,400	(Injury scale value - 5) x \$1,750	
3	15 or less but more than 10	\$16,150	(Injury scale value - 10) x \$2,060	
4	20 or less but more than 15	\$26,450	(Injury scale value - 15) x \$2,350	
5	25 or less but more than 20	\$38,200	(Injury scale value - 20) x \$2,630	
6	30 or less but more than 25	\$51,350	(Injury scale value - 25) x \$2,940	
7	35 or less but more than 30	\$66,050	(Injury scale value - 30) x \$3,240	
8	40 or less but more than 35	\$82,250	(Injury scale value - 35) x \$3,530	
9	50 or less but more than 40	\$99,900	(Injury scale value - 40) x \$3,790	
10	60 or less but more than 50	\$137,800	(Injury scale value - 50) x \$4,050	
11	70 or less but more than 60	\$178,300	(Injury scale value - 60) x \$4,310	
12	80 or less but more than 70	\$221,400	(Injury scale value - 70) x \$4,600	
13	90 or less but more than 80	\$267,400	(Injury scale value - 80) x \$4,860	
14	100 or less but more than 90	\$316,000	(Injury scale value - 90) x \$5,130	

	Table 9—For an injury arising from 1 July 2018 to 30 June 2019 (dates inclusive)			
Item	Injury scale value	Base amount	Variable amount	
1	5 or less	_	Injury scale value x \$1,530	
2	10 or less but more than 5	\$7,650	(Injury scale value - 5) x \$1,800	
3	15 or less but more than 10	\$16,650	(Injury scale value - 10) x \$2,120	
4	20 or less but more than 15	\$27,250	(Injury scale value - 15) x \$2,420	
5	25 or less but more than 20	\$39,350	(Injury scale value - 20) x \$2,710	
6	30 or less but more than 25	\$52,900	(Injury scale value - 25) x \$3,030	
7	35 or less but more than 30	\$68,050	(Injury scale value - 30) x \$3,340	
8	40 or less but more than 35	\$84,750	(Injury scale value - 35) x \$3,640	
9	50 or less but more than 40	\$102,950	(Injury scale value - 40) x \$3,910	
10	60 or less but more than 50	\$142,050	(Injury scale value - 50) x \$4,170	
11	70 or less but more than 60	\$183,750	(Injury scale value - 60) x \$4,440	
12	80 or less but more than 70	\$228,150	(Injury scale value - 70) x \$4,740	
13	90 or less but more than 80	\$275,550	(Injury scale value - 80) x \$5,010	
14	100 or less but more than 90	\$325,650	(Injury scale value - 90) x \$5,290	

Table 10—For an injury arising from 1 July 2019 to 30 June 2020 (dates inclusive)			
Item	Injury scale value	Base amount	Variable amount
1	5 or less		Injury scale value x \$1,580
2	10 or less but more than 5	\$7,900	(Injury scale value - 5) x \$1,850
3	15 or less but more than 10	\$17,150	(Injury scale value - 10) x \$2,180
4	20 or less but more than 15	\$28,050	(Injury scale value - 15) x \$2,490
5	25 or less but more than 20	\$40,500	(Injury scale value - 20) x \$2,790
6	30 or less but more than 25	\$54,450	(Injury scale value - 25) x \$3,120
7	35 or less but more than 30	\$70,050	(Injury scale value - 30) x \$3,440
8	40 or less but more than 35	\$87,250	(Injury scale value - 35) x \$3,750
9	50 or less but more than 40	\$106,000	(Injury scale value - 40) x \$4,030
10	60 or less but more than 50	\$146,300	(Injury scale value - 50) x \$4,300
11	70 or less but more than 60	\$189,300	(Injury scale value - 60) x \$4,570

Table 10—For an injury arising from 1 July 2019 to 30 June 2020 (dates inclusive)			
Item	Injury scale value	Base amount	Variable amount
12	80 or less but more than 70	\$235,000	(Injury scale value - 70) x \$4,880
13	90 or less but more than 80	\$283,800	(Injury scale value - 80) x \$5,160
14	100 or less but more than 90	\$335,400	(Injury scale value - 90) x \$5,450

Tabl	Table 11—For an injury arising on or after 1 July 2020			
Item	Injury scale value	Base amount	Variable amount	
1	5 or less	_	Injury scale value x \$1,620	
2	10 or less but more than 5	\$8,100	(Injury scale value - 5) x \$1,890	
3	15 or less but more than 10	\$17,550	(Injury scale value - 10) x \$2,230	
4	20 or less but more than 15	\$28,700	(Injury scale value - 15) x \$2,550	
5	25 or less but more than 20	\$41,450	(Injury scale value - 20) x \$2,850	
6	30 or less but more than 25	\$55,700	(Injury scale value - 25) x \$3,190	
7	35 or less but more than 30	\$71,650	(Injury scale value - 30) x \$3,520	
8	40 or less but more than 35	\$89,250	(Injury scale value - 35) x \$3,830	
9	50 or less but more than 40	\$108,400	(Injury scale value - 40) x \$4,120	
10	60 or less but more than 50	\$149,600	(Injury scale value - 50) x \$4,400	
11	70 or less but more than 60	\$193,600	(Injury scale value - 60) x \$4,670	
12	80 or less but more than 70	\$240,300	(Injury scale value - 70) x \$4,990	
13	90 or less but more than 80	\$290,200	(Injury scale value - 80) x \$5,280	
14	100 or less but more than 90	\$343,000	(Injury scale value - 90) x \$5,570	

Schedule 8 Dictionary

section 3

adverse psychological reaction does not include a mental disorder.

AMA 5 means the 5th edition of the Guides to the Evaluation of Permanent Impairment published by the American Medical Association.

ankylosis means fixation of a joint in a specific position.

digestive system—

- (a) means the organs and other parts of the body forming the alimentary tract, and includes the tongue, throat and abdominal wall; but
- (b) does not include an organ or other part of the body mentioned in the injury column of schedule 4.

dominant injury, of multiple injuries, means—

- (a) if the highest range for 2 or more of the injuries of the multiple injuries is the same—the injury of those injuries selected as the dominant injury by a court assessing an ISV; or
- (b) otherwise—the injury of the multiple injuries having the highest range.

Note-

The selection of a particular injury as a dominant injury from 2 or more injuries having the same highest range will not affect the outcome of the court's assessment of an ISV for the multiple injuries.

DSM 4 means the 4th edition of the Diagnostic and Statistical Manual of Mental Disorders, Text Revision (DSM-IV-TR) published by the American Psychiatric Association in 2000.

highest range means the range of ISVs having the highest maximum ISV.

ISV means injury scale value.

Le Fort I fracture means a horizontal segmented fracture of the alveolar process of the maxilla.

Le Fort II fracture means a unilateral or bilateral fracture of the maxilla—

- (a) in which the body of the maxilla is separated from the facial skeleton and pyramidal in shape; and
- (b) that may extend through the body of the maxilla down the midline of the hard palate, through the floor of the orbit and into the nasal cavity.

Le Fort III fracture means a fracture in which the entire maxilla and 1 or more facial bones are completely separated from the brain case.

medical expert, for an assessment of a PIRS rating, means a person who—

- (a) is appropriately qualified to perform the assessment, including a psychologist, neuropsychologist or psychiatrist; and
- (b) has had appropriate training in the use of the PIRS.

mental disorder means a mental disorder recognised under DSM 4.

permanent impairment, in relation to an injury, means the impairment an injured person has, or is likely to have, even after maximum medical improvement.

PIRS means the psychiatric impairment rating scale set out in schedule 6.

PIRS rating, for a mental disorder, means a rating on the PIRS for the permanent impairment caused by the mental disorder.

pre-existing, in relation to an injury, means existing at the time immediately before the injury.

range, in relation to an ISV for an injury, means the range of ISVs for the injury set out in schedule 4.

whole person impairment, in relation to an injury, means an estimate, expressed as a percentage, of the impact of a

permanent impairment caused by the injury on the injured person's overall ability to perform activities of daily living other than employment.